SUPPORTING INFORMATION

Near Room-Temperature, Fast-Response and Highly

Sensitive Triethylamine Sensor Assembled with

Au-Loaded ZnO/SnO₂ Core-Shell Nanorods on Flat

Alumina Substrates

Dian-Xing Ju, Hong-Yan Xu, Zhi-Wen Qiu, Zi-Chao Zhang, Qi-Xu, Jun

Zhang, Jie-Qiang Wang, Bing-Qiang Cao*

Laboratory of Inorganic Functional Materials, School of Materials Science and Engineering, University of Jinan, Jinan 250022, Shandong, China

*To whom all correspondence should be addressed.

Email: mse_caobq@ujn.edu.cn

Fax:+86-531-8797-4453; Tel:+86-531-8973-6292

S1

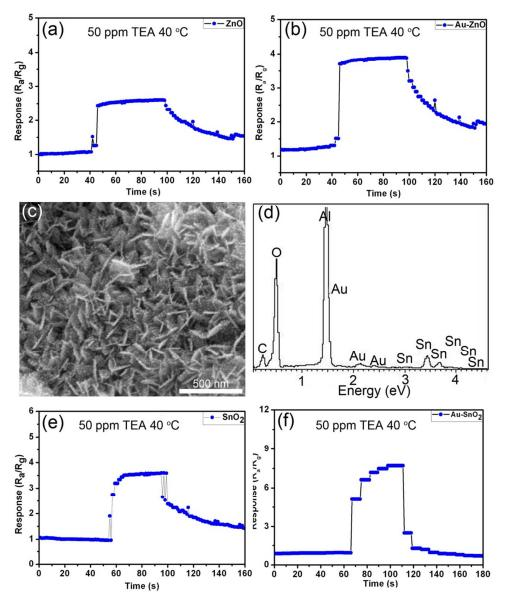


Figure S1. Response and recovery curve of three control sensors, (a) ZnO nanorod sensor; (b) Au-ZnO nanorod sensor; (c) SEM images of Au-SnO₂ nanosheets; (d) EDS spectrum of Au-SnO₂ nanosheets; (e) SnO₂ nanosheet sensor; (f) Au-SnO₂ nanosheet sensor.

The responses of three control ZnO, Au-ZnO and Au-SnO₂ sensors towards TEA gas were also investigated, as shown in Figure S1. With the similar hydrothermal protocol, the synthesis of SnO₂ nanorods was

difficult. But, SnO_2 nanosheets were synthesized by hydrothermal method and the SEM images of SnO_2 nanosheets is shown in Figure S1(c). The

response of pure ZnO or SnO₂ sensor to TEA gas is rather low. Au nanoparticles-loading can enhance their response. However, the response of Au-SnO₂/ZnO sensor is the highest, as shown in Table 1 and Figure 5-9.

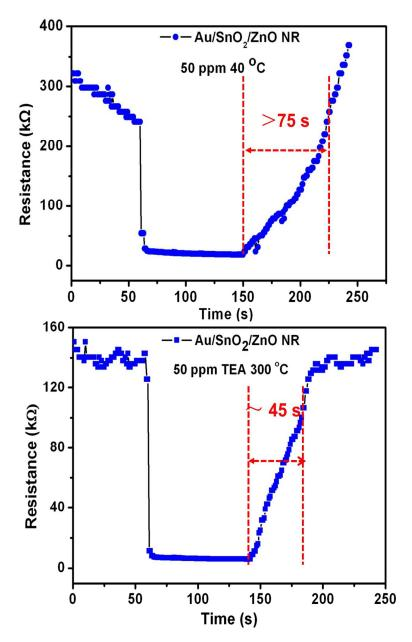


Figure S2. The response-recovery curves of the Au-SnO₂/ZnO nanorod sensor to 50 ppm TEA working at different temperature.

Figure S2 exhibits the response-recovery curves of the $Au-SnO_2/ZnO$ nanorod sensor to 50 ppm TEA working at different temperature. It can be seen that the recovery time decrease clearly when the sensor worked at 300 °C.

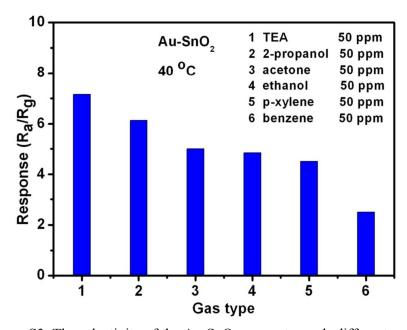


Figure S3. The selectivity of the Au-SnO₂ sensor towards different gases.

In order to further investigate the influence of Au nanoparticles on selectivity, we also measured the selectivity of Au-SnO₂ towards different gases, as shown in Figure S3. It can be seen clearly that there is a little difference of response among these gases, such as TEA, 2-propanol and acetone. But, the selectivity of Au-SnO₂/ZnO sensor in Figure 8 is more impressive.