## Supporting Information

## Large Scale Practical Synthesis of Enantiomerically Pure *cis*-4-Amino-3-fluoro-1methylpiperidine *via* Rhodium-Catalyzed Asymmetric Hydrogenation of a Tetrasubstituted Fluoroalkene

Bo Qu<sup>\*,a</sup>, Anjan Saha<sup>a</sup>, Guisheng Li<sup>a</sup>, Xingzhong Zeng<sup>a</sup>, Xiaojun Wang<sup>a</sup>, Nizar Haddad<sup>a</sup>, Xiaowen Hou<sup>a</sup>, Jon C. Lorenz<sup>a</sup>, Lifen Wu<sup>b</sup>, Scott Pennino<sup>b</sup>, Heewon Lee<sup>a</sup>, Jinhua J. Song<sup>a</sup>, Chris H. Senanayake<sup>a,#</sup>

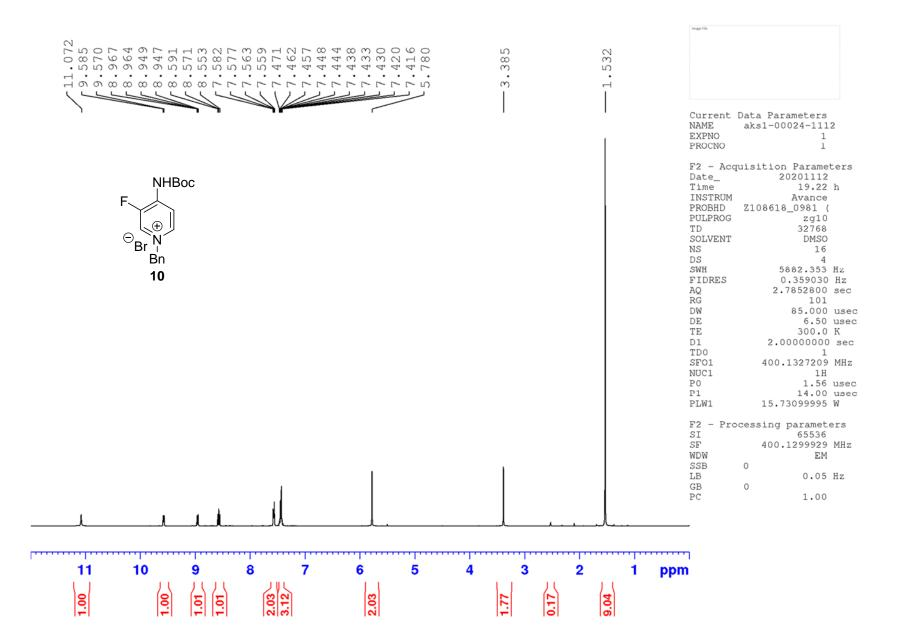
 a. Chemical Development, Boehringer Ingelheim Pharmaceuticals, Inc., 900 Ridgebury Road, Ridgefield, Connecticut 06877, USA

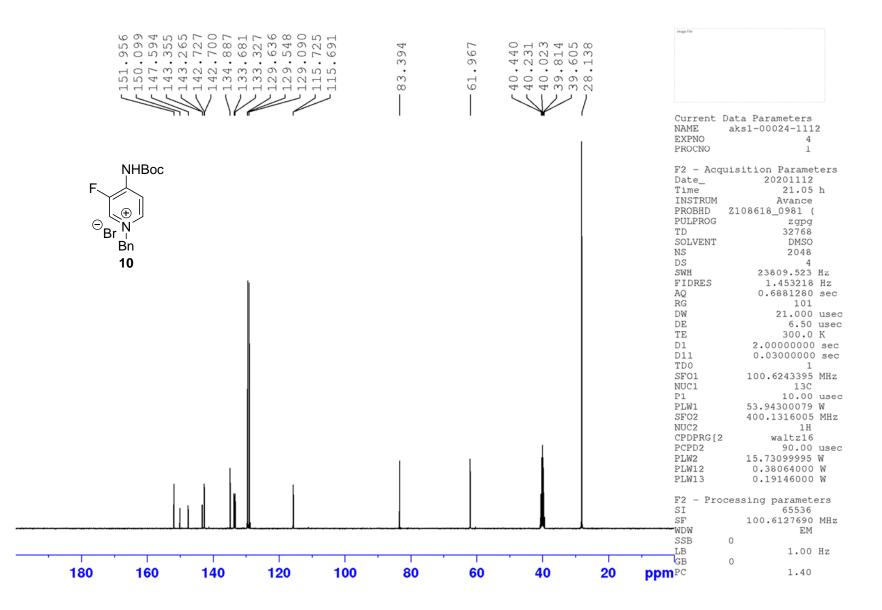
 Material Analytical Sciences, Boehringer Ingelheim Pharmaceuticals, Inc., 900 Ridgebury Road, Ridgefield, CT 06877, USA

\*bo.qu@boehringer-ingelheim.com

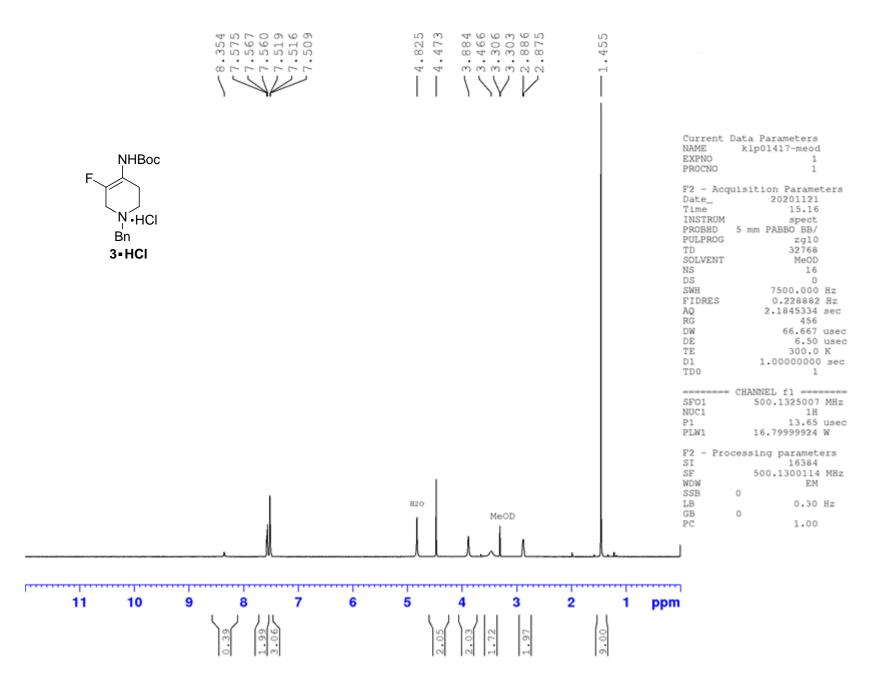
## **Table of Content**

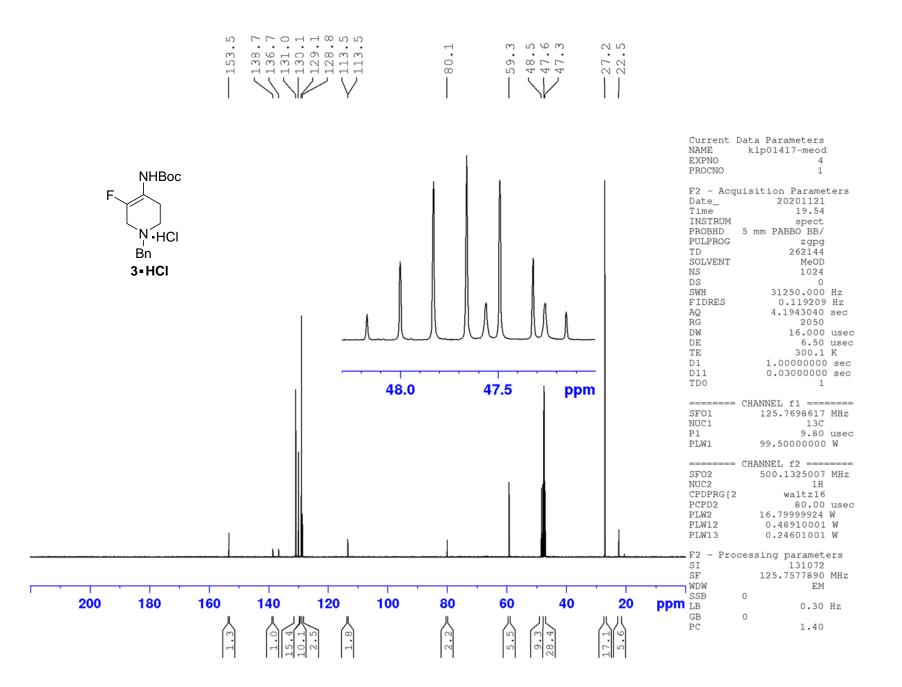
1	<sup>1</sup> H and <sup>13</sup> C NMR Spectra	S2	
2	HPLC and GC data	S14	

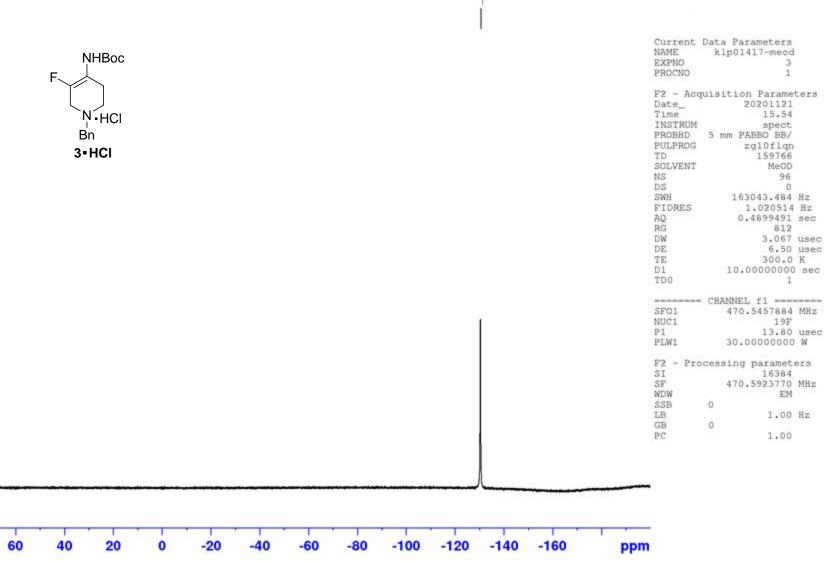




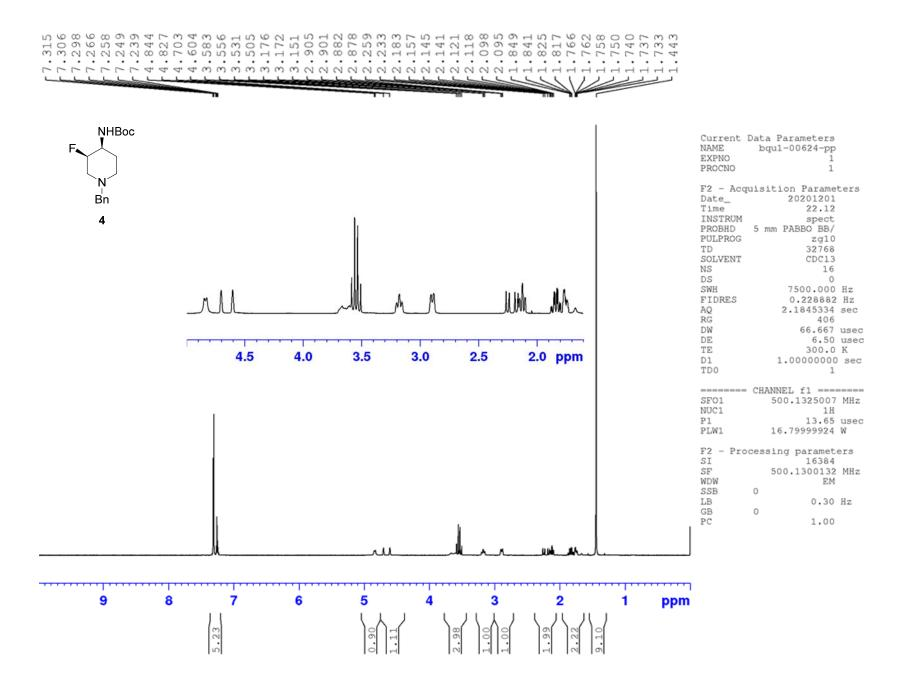
	NHBoc F					Current Data Parameters NAME aks1-00024-1112 EXPNO 2 PROCNO 1 F2 - Acquisition Parameters Date_ 20201112 Time 19.24 h INSTRUM Avance PROBHD Z108618_0981 ( PULPROG Zgig TD 131072 SOLVENT DMSO NS 16
	⊖Br N Bn 10					DS   4     SWH   131578.953 Hz     FIDRES   2.007735 Hz     AQ   0.4980736 sec     RG   101     DW   3.800 use     DE   6.50 use     TE   300.1 K     D1   1.00000000 sec     D11   0.03000000 sec     D11   0.03000000 sec     D11   0.376.4607164 MHz     NUC1   19F     P1   15.00 use     PLW1   17.84399986 W     SFO2   400.1316005 MHz     NUC2   1H     CPDPRG[2   waltz16     PCPD2   90.00 use
						PLW2 15.73099995 W   PLW12 0.38064000 W   F2 - Processing parameters   SI 262144   SF 376.4983660 MHz   WDW EM   SSB 0   LB 1.00 Hz   GB 0   PC 1.00
50	• • • • • • • •	-50	-100	-150	-200	ppm

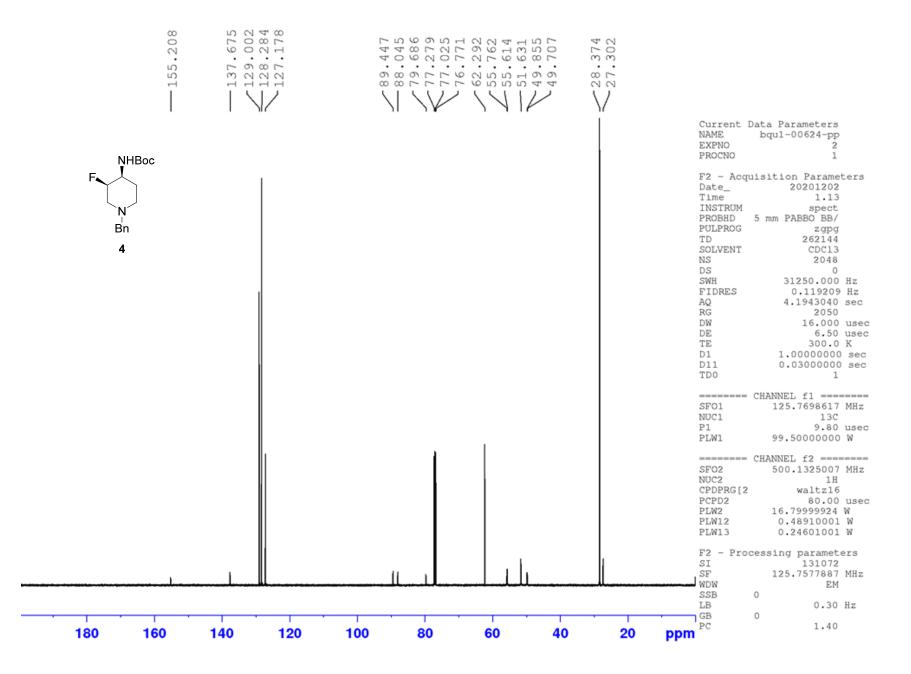


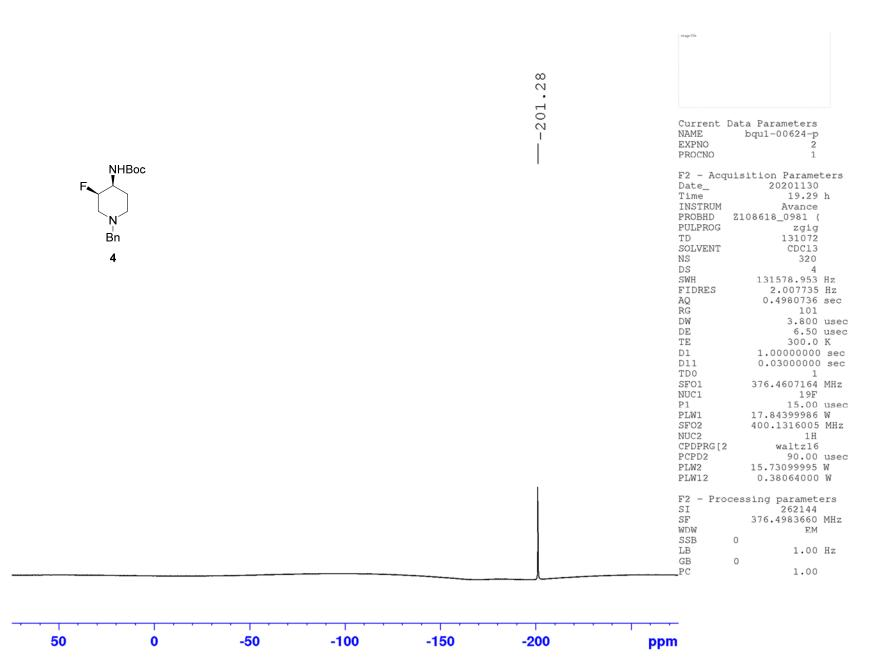


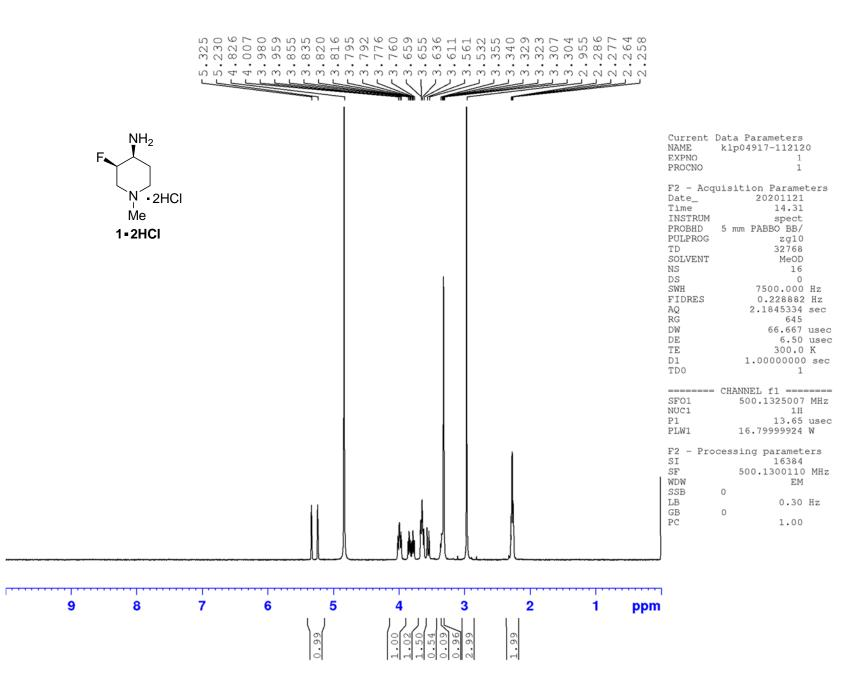


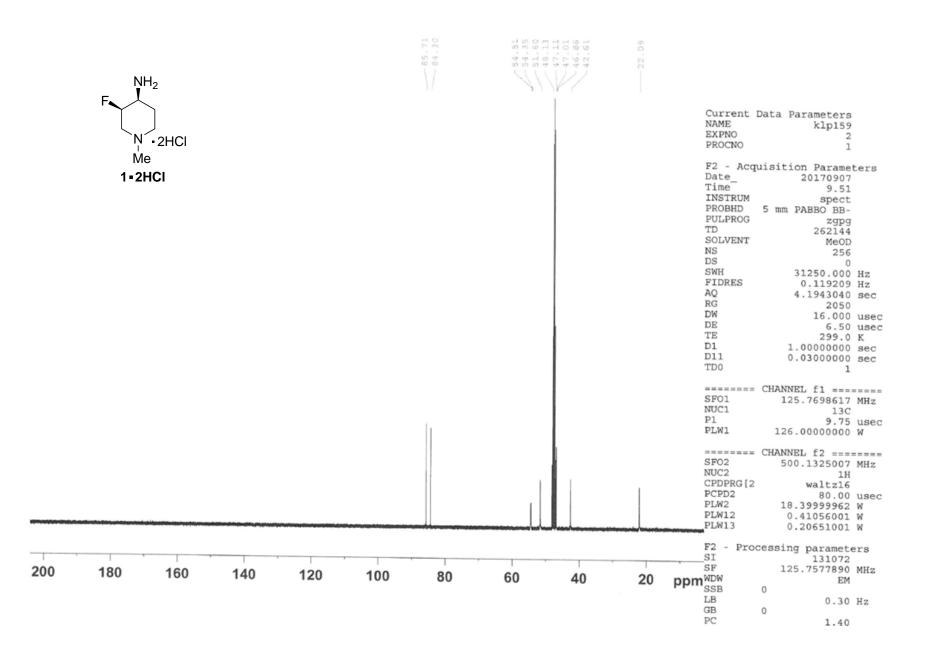
--130.491

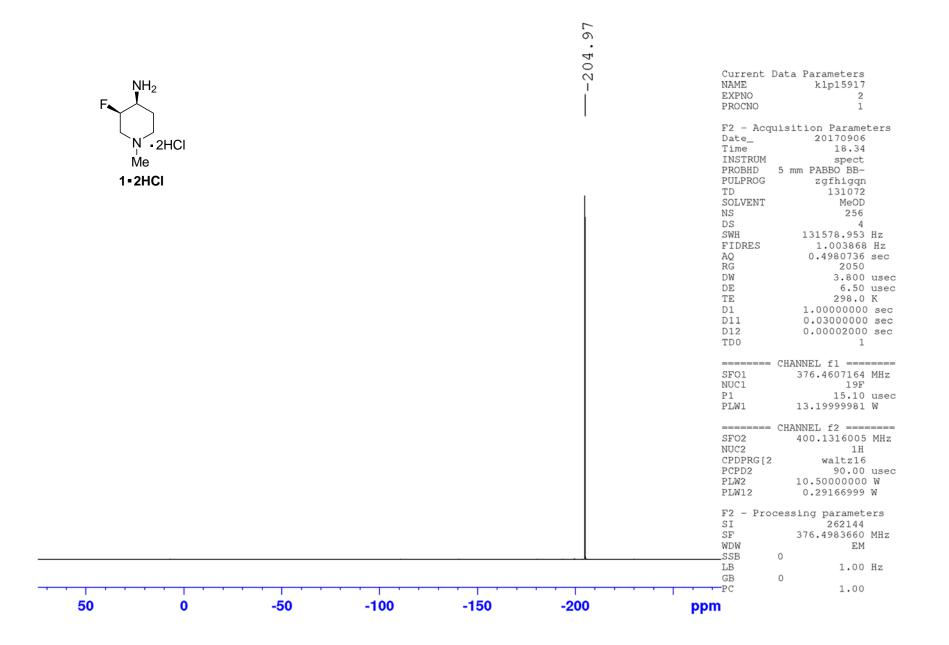


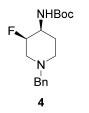




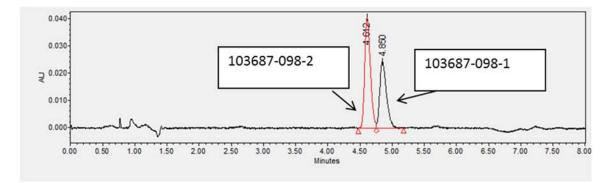




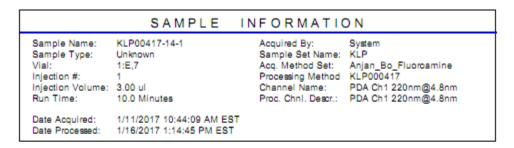


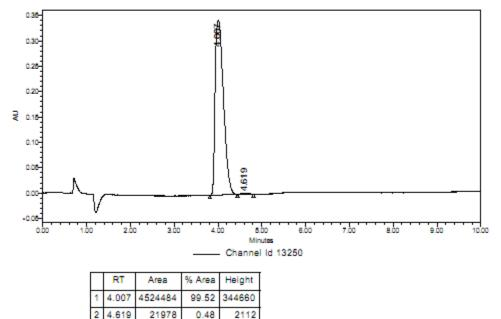


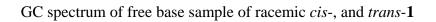
Chiral SFC spectrum of free base **4** from co-injecting of purified asymmetric hydrogenation mixtures of **3**•HCl starting from W003-1 and W003-2.

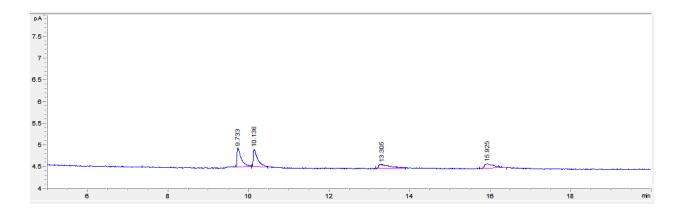


Enantiomeric ratio analysis of crude reactions mixture of the free base 4

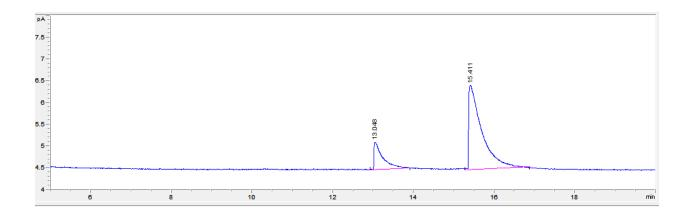




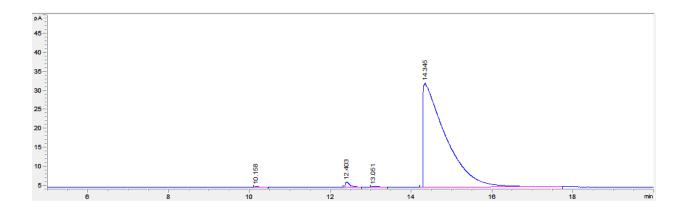




GC spectrum of purified free base **1** starting from asymmetric hydrogenation using 75% W003-1 and 25% W003-2



GC spectrum of free base **1** after free basing of **1**•2HCl from kilo lab sample (an unidentified peak at 12.4 min). Des-F impurity was not detectable by comparing to the authentic sample.



GC purity

#	Time	Area	Height	Width	Area%	Symmetry
1	10.158	1.3	1.9E-1	0.1208	0.126	0.262
2	12.403	9.6	1.4	0.1154	0.902	0.407
3	13.051	1.6	1.5E-1	0.1774	0.148	0.283
4	14.345	1056.4	27.4	0.6416	98.824	9.28E-2

Enantiomeric ratio

#	Time	Area	Height	Width	Area%	Symmetry
1	13.052	1.6	1.5E-1	0.1824	0.155	0.277
2	14.345	1056.4	27.5	0.6413	99.845	9.29E-2