## Supporting Information

# Targeting of fumarate hydratase from *Mycobacterium tuberculosis* using allosteric inhibitors with a dimeric-binding mode

Andrew J. Whitehouse,<sup>†</sup> M. Daben J. Libardo,<sup>‡</sup> Monica Kasbekar,<sup>§</sup> Paul D. Brear,<sup>I</sup> Gerhard Fischer,<sup>I,⊥</sup> Craig J. Thomas,<sup>§</sup> Clifton E. Barry III,<sup>‡</sup> Helena I. M. Boshoff,<sup>‡</sup> Anthony G. Coyne,<sup>\*,†</sup> and Chris Abell<sup>\*,†</sup>

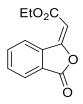
<sup>†</sup>Department of Chemistry, University of Cambridge, Lensfield Road, Cambridge, CB2 1EW,
 <sup>t</sup>Tuberculosis Research Section, Laboratory of Clinical Immunology and Microbiology,
 National Institute of Allergy and Infectious Diseases, National Institutes of Health, Bethesda,
 MD 20892, USA. <sup>§</sup>National Center for Advancing Translational Sciences, National Institutes of Health, Bethesda, MD 20850, USA. <sup>1</sup>Department of Biochemistry, University of
 Cambridge, Tennis Court Road, Cambridge, CB2 1GA, UK. <sup>1</sup>Current address: Boehringer Ingelheim RCV, Dr. Boehringer-Gasse 5-11, 1121 Vienna, Austria.

#### **Table of Contents**

| Synthetic Chemistry                    | S2  |
|--|-----|
| Biochemical Assay Dose-response Curves | S26 |
| X-ray Crystallography                  | S33 |

### Synthetic Chemistry

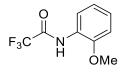
Ethyl-(E)-2-(3-oxoisobenzofuran-1(3H)-ylidene)acetate (18).<sup>1, 2</sup>



A solution of (carbethoxymethylene)triphenylphosphorane (4.70 g, 13.5 mmol) in chloroform (12.5 mL) was added dropwise to a solution of phthalic anhydride **17** (2.00 g, 13.5 mmol) in chloroform (12.5 mL). The reaction mixture was heated under reflux for 3 hours, then concentrated *in vacuo*. Purification by flash column chromatography (5% ethyl acetate in petroleum ether) afforded **18** (1.97 g, 67% yield).

<sup>1</sup>H NMR (500 MHz, CDCl<sub>3</sub>) 9.05 (1H, d, J = 8.0 Hz), 7.96 (1H, dt, J = 7.5, 1.0 Hz), 7.84-7.78 (1H, m), 7.70 (1H, td, J = 7.5, 0.9 Hz), 6.15 (1H, s), 4.30 (2H, q, J = 7.2 Hz), 1.36 (3H, t, J = 7.2 Hz); <sup>13</sup>C NMR (125 MHz, CDCl<sub>3</sub>) 165.9, 165.7, 158.0, 136.3, 135.4, 132.6, 128.4, 126.7, 125.5, 102.6, 61.1, 14.4; <sup>1</sup>H NMR spectroscopic data consistent with literature. <sup>2</sup>

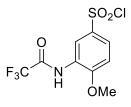
2,2,2-Trifluoro-N-(2-methoxyphenyl)acetamide (20).<sup>3</sup>



Trifluoroacetic anhydride (0.55 mL, 3.9 mmol) was added dropwise at 0 °C to a mixture of oanisidine **19** (0.37 mL, 3.3 mmol), pyridine (0.39 mL, 4.9 mmol) and DCM (4 mL). The reaction mixture was warmed to room temperature and stirred over 3 days. Water (20 mL) was added dropwise at 0 °C to the reaction mixture. The product was extracted into DCM (3 x 20 mL). The combined organic extracts were dried (MgSO<sub>4</sub>) and concentrated *in vacuo*. Purification by flash column chromatography (0 - 20%) ethyl acetate in petroleum ether) afforded **20** (0.713 g, 99% yield).

LCMS (ESI-): m/z 218.1 [M - H]<sup>-</sup>, rt 2.14 minutes, >99%; <sup>1</sup>H NMR (400 MHz, CDCl<sub>3</sub>) 8.57 (1H, br s), 8.32 (1H, d, J = 8.0 Hz), 7.17 (1H, t, J = 8.0 Hz), 7.01 (1H, t, J = 7.7 Hz), 6.94 (1H, d, J = 8.2 Hz), 3.93 (3H, s); <sup>13</sup>C NMR (100 MHz, CDCl<sub>3</sub>) 154.5 (q, J = 37 Hz), 148.4, 126.1, 125.2, 121.4, 120.3, 115.8 (q, J = 288 Hz), 110.3, 56.0; <sup>1</sup>H NMR spectroscopic data consistent with literature. <sup>3</sup>

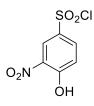
4-Methoxy-3-(2,2,2-trifluoroacetamido)benzenesulfonyl chloride (21).<sup>3</sup>



Chlorosulfonic acid (0.41 mL, 6.2 mmol) was added dropwise at 0 °C to a solution of 2,2,2trifluoro-N-(2-methoxyphenyl)acetamide **20** (0.683 g, 3.12 mmol) in DCM (6 mL). The reaction mixture was warmed to room temperature and stirred over 16 hours. Water (20 mL) was added dropwise at 0 °C to the reaction mixture. The product was extracted into DCM (3 x 20 mL). The combined organic extracts were dried (MgSO<sub>4</sub>) and concentrated *in vacuo* to afford **21** (0.767 g, 77% yield).

<sup>1</sup>H NMR (400 MHz, CDCl<sub>3</sub>) 9.05 (1H, s), 8.59 (1H, br s), 7.90 (1H, d, J = 8.8 Hz), 7.11 (1H, d, J = 8.9 Hz), 4.09 (3H, s); <sup>13</sup>C NMR (100 MHz, CDCl<sub>3</sub>) 154.9 (q, J = 38 Hz), 153.1, 137.1, 126.1, 125.9, 118.9, 115.5 (q, J = 289 Hz), 110.5, 57.1; <sup>1</sup>H NMR spectroscopic data consistent with literature. <sup>3</sup>

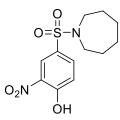
#### 4-Hydroxy-3-nitrobenzenesulfonyl chloride (23).



Chlorosulfonic acid (0.96 mL, 14 mmol) was added dropwise at 0 °C to a solution of 2nitrophenol **22** (1.00 g, 7.19 mmol) in chloroform (5 mL). The reaction mixture was heated under reflux for 90 minutes. Water (15 mL) was added dropwise at 0 °C to the reaction mixture. The product was extracted into DCM (3 x 25 mL). The combined organic extracts were dried (MgSO<sub>4</sub>) and concentrated *in vacuo* to afford **23** (1.33 g, 78% yield).

LCMS (ESI-): m/z 236.0 [M - H]<sup>-</sup>, rt 1.89 minutes, >99%; <sup>1</sup>H NMR (400 MHz, CDCl<sub>3</sub>) 11.12 (1H, s), 8.84 (1H, d, J = 2.4 Hz), 8.21 (1H, dd, J = 9.0, 2.4 Hz), 7.42 (1H, d, J = 9.0 Hz); <sup>13</sup>C NMR (100 MHz, CDCl<sub>3</sub>) 159.5, 136.2, 134.9, 132.9, 126.0, 122.4;  $\nu_{max}/cm^{-1}$  3249 (br, O-H), 3088, 1615, 1578, 1539 (N=O), 1328 (N=O).

4-(Azepan-1-ylsulfonyl)-2-nitrophenol (24).

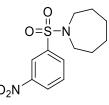


Hexamethyleneimine (0.108 mL, 0.963 mmol) and *N*,*N*-diisopropylethylamine (0.305 mL, 1.75 mmol) were added to a solution of 4-hydroxy-3-nitrobenzenesulfonyl chloride **23** (0.208 g, 0.875 mmol) in DCM (2 mL). The reaction mixture was stirred over 15 hours, then water (10 mL) and aqueous HCl (37.5% w/v, 5 mL) were added. The product was extracted into DCM (3 x 25 mL). The combined organic extracts were dried (MgSO<sub>4</sub>) and concentrated *in* 

*vacuo*. Purification by flash column chromatography (0 - 40%) ethyl acetate in petroleum ether) afforded **24** (0.190 g, 64% yield).

LCMS (ESI+): m/z 301.2 [M + H]<sup>+</sup>, (ESI-): m/z 299.1 [M - H]<sup>-</sup>, rt 2.11 minutes, 88%; <sup>1</sup>H NMR (400 MHz, CDCl<sub>3</sub>) 10.85 (1H, s), 8.56 (1H, d, J = 2.4 Hz), 7.96 (1H, dd, J = 8.9, 2.2 Hz), 7.29 (1H, d, J= 8.7 Hz), 3.29 (4H, t, J = 5.9 Hz), 1.79-1.69 (4H, m), 1.65-1.58 (4H, m); <sup>13</sup>C NMR (100 MHz, CDCl<sub>3</sub>) 157.5, 135.2, 133.1, 132.5, 124.8, 121.4, 48.5, 29.3, 27.0;  $v_{max}/cm^{-1}$  2939, 1615, 1583, 1528 (N=O), 1330 (N=O); HRMS (ESI)+: m/z calculated for [C<sub>12</sub>H<sub>16</sub>N<sub>2</sub>O<sub>5</sub>S + Na]<sup>+</sup> = 323.0672, observed 323.0661.

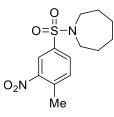
#### 1-((3-Nitrophenyl)sulfonyl)azepane (27).



Hexamethyleneimine (0.303 mL, 2.71 mmol) was added dropwise at 0 °C to a suspension of sodium hydride (60% in mineral oil, 0.271 g, 6.77 mmol) in DMF (3 mL). The reaction mixture was stirred at 0 °C over 20 minutes. A solution of 3-nitrobenzenesulfonyl chloride **25** (0.500 g, 2.26 mmol) in DMF (2 mL) was added dropwise at 0 °C to the reaction mixture. The reaction mixture was warmed to room temperature and stirred over 90 min. Water (25 mL) was added dropwise at 0 °C to the reaction mixture (25 mL) was added dropwise at 0 °C to the reaction mixture. The resultant aqueous layer discarded. The organic layer was washed with water (2 x 25 mL) and brine (25 mL), dried (MgSO<sub>4</sub>) and concentrated *in vacuo*. Purification by flash column chromatography (0 – 20% ethyl acetate in petroleum ether) afforded **27** (0.267 g, 42% yield).

<sup>1</sup>H NMR (400 MHz, CDCl<sub>3</sub>) 8.61 (1H, t, J = 1.9 Hz), 8.40 (1H, ddd, J = 8.2, 2.2, 1.0 Hz), 8.12 (1H, ddd, J = 7.8, 1.7, 1.1 Hz), 7.73 (1H, t, J = 8.0 Hz), 3.31 (4H, t, J = 5.9 Hz), 1.801.68 (4H, m), 1.65-1.55 (4H, m); <sup>13</sup>C NMR (100 MHz, CDCl<sub>3</sub>) 148.5, 142.0, 132.5, 130.5, 126.8, 122.1, 48.6, 29.3, 26.9;  $v_{max}/cm^{-1}$  3101, 2937, 2858, 1608, 1523 (N=O), 1338 (N=O); HRMS (ESI)+: m/z calculated for  $[C_{12}H_{16}N_2O_4S + H]^+ = 285.0904$ , observed 285.0897.

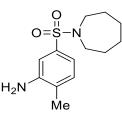
#### 1-((4-Methyl-3-nitrophenyl)sulfonyl)azepane (28).



Hexamethyleneimine (0.285 mL, 2.55 mmol) was added dropwise at 0 °C to a suspension of sodium hydride (60% in mineral oil, 0.110 g, 2.76 mmol) in DMF (3 mL). The reaction mixture was stirred at 0 °C over 20 minutes. A solution of 4-methyl-3-nitrobenzenesulfonyl chloride **26** (0.500 g, 2.12 mmol) in DMF (2 mL) was added dropwise at 0 °C to the reaction mixture. The reaction mixture was warmed to room temperature and stirred over 1 hour. Water (25 mL) was added dropwise at 0 °C to the reaction mixture (25 mL) was added dropwise at 0 °C to the reaction mixture, followed by ethyl acetate (25 mL) with the resultant aqueous layer discarded. The organic layer was washed with water (2 x 25 mL) and brine (25 mL), dried (MgSO<sub>4</sub>) and concentrated *in vacuo*. Purification by flash column chromatography (0 – 20% ethyl acetate in petroleum ether) afforded **28** (0.453 g, 72% yield).

LCMS (ESI+): m/z 299.2 [M + H]<sup>+</sup>, rt 2.15 minutes, >99%; <sup>1</sup>H NMR (400 MHz, CDCl<sub>3</sub>) 8.35 (1H, d, J = 1.9 Hz), 7.89 (1H, dd, J = 8.0, 1.9 Hz), 7.50 (1H, d, J = 8.1 Hz), 3.30 (4H, t, J = 5.9 Hz), 2.67 (3H, s), 1.81-1.68 (4H, m), 1.65-1.54 (4H, m); <sup>13</sup>C NMR (100 MHz, CDCl<sub>3</sub>) 149.3, 139.3, 137.9, 133.9, 130.8, 123.4, 48.5, 29.3, 27.0, 20.6;  $v_{max}/cm^{-1}$  2934, 2861, 1608, 1523 (N=O), 1338 (N=O); HRMS (ESI)+: m/z calculated for [C<sub>13</sub>H<sub>18</sub>N<sub>2</sub>O<sub>4</sub>S + H]<sup>+</sup> = 299.1060, observed 299.1065.

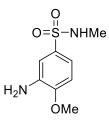
#### 5-(Azepan-1-ylsulfonyl)-2-methylaniline (29).



Sodium borohydride (83 mg, 2.2 mmol) was added portionwise at 0 °C to a suspension of NiCl<sub>2</sub> (95 mg, 0.74 mmol) in methanol (2 mL). The reaction mixture was warmed to room temperature and stirred over 30 minutes. 1-((4-Methyl-3-nitrophenyl)sulfonyl)azepane **28** (0.439 g, 1.47 mmol) was added at 0 °C to the reaction mixture, followed by further methanol (8 mL) and sodium borohydride (0.278 g, 7.36 mmol). The reaction mixture was warmed to room temperature and stirred over 45 minutes. Water (10 mL) was added at 0 °C and the mixture filtered through celite, eluted with methanol (10 mL) and water (15 mL). The filtrate was concentrated *in vacuo* to remove methanol, then extracted into ethyl acetate (3 x 25 mL). The combined organic extracts were washed (brine), dried (MgSO<sub>4</sub>) and concentrated *in vacuo*. Purification by flash column chromatography (20 – 50% ethyl acetate in petroleum ether) afforded **29** (0.347 g, 88% yield).

LCMS (ESI+): m/z 269.2 [M + H]<sup>+</sup>, rt 1.90 minutes, >99%; <sup>1</sup>H NMR (400 MHz, CDCl<sub>3</sub>) 7.13 (1H, d, J = 8.4 Hz), 7.10-7.04 (2H, m), 3.80 (2H, br s), 3.24 (4H, t, J = 5.9 Hz), 2.19 (3H, s), 1.77-1.65 (4H, m), 1.63-1.53 (4H, m); <sup>13</sup>C NMR (100 MHz, CDCl<sub>3</sub>) 145.2, 137.9, 131.0, 126.7, 116.9, 112.8, 48.4, 29.3, 27.1, 17.6;  $v_{max}/cm^{-1}$  3490 (N-H), 3377 (N-H), 2930, 2858, 1625, 1574; HRMS (ESI)+: m/z calculated for [C<sub>13</sub>H<sub>20</sub>N<sub>2</sub>O<sub>2</sub>S + H]<sup>+</sup> = 269.1318, observed 269.1321.

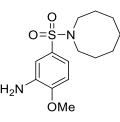
#### 3-Amino-4-methoxy-N-methylbenzenesulfonamide (31a).



Methylamine (2 M in THF, 0.33 mL, 0.67 mmol) was added at 0 °C to a solution of 4methoxy-3-(2,2,2-trifluoroacetamido)benzenesulfonyl chloride **21** (0.106 g, 0.334 mmol) in THF (2 mL). The reaction mixture was warmed to room temperature and stirred overnight. Further methylamine (2 M in THF, 2.0 mL, 4.0 mmol) was added, and the reaction mixture heated under reflux for 1 hour. Further methylamine (2 M in THF, 1.0 mL, 2.0 mmol) was added at room temperature, and the reaction mixture heated under reflux for 30 minutes. The reaction mixture was concentrated *in vacuo*, then ethanol (5 mL), water (5 mL) and aqueous HCl (37.5% w/v, 5 mL) were added. The reaction mixture was heated under reflux for 3 hours 30 minutes. The reaction mixture was adjusted to pH 14 by the dropwise addition of aqueous NaOH (10% w/v) at room temperature, then concentrated *in vacuo* to remove ethanol. The product was extracted into ethyl acetate (3 x 25 mL). The combined organic extracts were dried (MgSO<sub>4</sub>) and concentrated *in vacuo*. Purification by flash column chromatography (25 – 75% ethyl acetate in petroleum ether) afforded **31a** (59 mg, 82% yield).

LCMS (ESI+): m/z 217.2 [M + H]<sup>+</sup>, rt 1.23 minutes, >99%; <sup>1</sup>H NMR (400 MHz, CD<sub>3</sub>CN) 7.12-7.06 (2H, m), 6.92 (1H, d, J = 8.0 Hz), 5.28-5.07 (1H, m), 4.39 (2H, br s), 3.88 (3H, s), 2.46 (3H, d, J = 5.3 Hz); <sup>13</sup>C NMR (100 MHz, CD<sub>3</sub>CN) 150.8, 138.8, 131.8, 117.8, 112.5, 110.7, 56.5, 29.6;  $v_{max}/cm^{-1}$  3388 (N-H), 3306 (N-H), 3043, 2919, 2840, 1590, 1509; HRMS (ESI)+: m/z calculated for [C<sub>8</sub>H<sub>12</sub>N<sub>2</sub>O<sub>3</sub>S + Na]<sup>+</sup> = 239.0461, observed 239.0463.

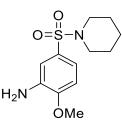
#### 5-(Azocan-1-ylsulfonyl)-2-methoxyaniline (31b).



Heptamethyleneimine (95 µL, 0.76 mmol) was added dropwise at 0 °C to a suspension of sodium hydride (60% in mineral oil, 76 mg, 1.9 mmol) in DMF (2 mL). The reaction mixture at 0 °C over 20 minutes. A solution of 4-methoxy-3-(2,2,2was stirred trifluoroacetamido)benzenesulfonyl chloride 21 (0.200 g, 0.630 mmol) in DMF (1 mL) was added dropwise at 0 °C to the reaction mixture. The reaction mixture was warmed to room temperature and stirred over 2 hours. Ethanol (5 mL) was added dropwise at 0 °C to the reaction mixture, followed by water (5 mL) and aqueous HCl (37.5% w/v, 5 mL). The reaction mixture was heated under reflux for 17 hours. The reaction mixture was adjusted to pH 9 by the dropwise addition of aqueous NaOH (10% w/v) at room temperature, then concentrated in vacuo to remove ethanol. The mixture was diluted with ethyl acetate (25 mL), and the resultant aqueous layer discarded. The organic layer was washed with water (2 x 25 mL) and brine (25 mL), dried (MgSO<sub>4</sub>) and concentrated in vacuo. Purification by flash column chromatography (0 - 50%) ethyl acetate in petroleum ether) afforded **31b** (0.130 g, 69% yield).

LCMS (ESI+): m/z 299.2 [M + H]<sup>+</sup>, rt 1.96 minutes, >99%; <sup>1</sup>H NMR (400 MHz, CDCl<sub>3</sub>) 7.16 (1H, dd, J = 8.4, 2.2 Hz), 7.09 (1H, d, J = 2.2 Hz), 6.81 (1H, d, J = 8.3 Hz), 3.97 (2H, br s), 3.89 (3H, s), 3.11 (4H, t, J = 5.8 Hz), 1.75-1.57 (10H, m); <sup>13</sup>C NMR (100 MHz, CDCl<sub>3</sub>) 150.1, 136.7, 130.8, 118.2, 112.9, 109.7, 55.8, 48.8, 28.0, 26.8, 25.3;  $v_{max}/cm^{-1}$  3488 (N-H), 3383 (N-H), 2914, 2851, 1729, 1611, 1577, 1512; HRMS (ESI)+: m/z calculated for [C<sub>14</sub>H<sub>22</sub>N<sub>2</sub>O<sub>3</sub>S + H]<sup>+</sup> = 299.1424, observed 299.1429.

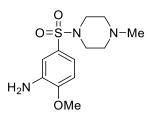
#### 2-Methoxy-5-(piperidin-1-ylsulfonyl)aniline (31c).



Piperidine (62 µL, 0.63 mmol) was added dropwise at 0 °C to a suspension of sodium hydride (60% in mineral oil, 76 mg, 1.9 mmol) in DMF (1 mL). The reaction mixture was °C stirred 0 20 minutes. solution 4-methoxy-3-(2,2,2at over А of trifluoroacetamido)benzenesulfonyl chloride 21 (0.200 g, 0.630 mmol) in DMF (2 mL) was added dropwise at 0 °C to the reaction mixture. The reaction mixture was warmed to room temperature and stirred over 20 hours. Ethanol (5 mL) was added dropwise at 0 °C to the reaction mixture, followed by water (5 mL) and aqueous HCl (37.5% w/v, 5 mL). The reaction mixture was heated under reflux for 9 hours. The reaction mixture was adjusted to pH 7 by the dropwise addition of aqueous NaOH (10% w/v) at room temperature, then concentrated in vacuo. Water (15 mL) was added to the crude residue. The product was extracted into DCM (3 x 20 mL). The combined organic extracts were dried (MgSO<sub>4</sub>) and concentrated *in vacuo*. Purification by flash column chromatography (20 - 50%) ethyl acetate in petroleum ether) afforded **31c** (0.104 g, 61% yield).

LCMS (ESI+): m/z 271.2 [M + H]<sup>+</sup>, rt 1.86 minutes, >99%; <sup>1</sup>H NMR (500 MHz, CDCl<sub>3</sub>) 7.13 (1H, dd, J = 8.4, 2.1 Hz), 7.05 (1H, d, J = 2.2 Hz), 6.83 (1H, d, J = 8.4 Hz), 3.97 (2H, br s), 3.91 (3H, s), 2.95 (4H, t, J = 5.4 Hz), 1.63 (4H, quin, J = 5.7 Hz), 1.45-1.36 (2H, m); <sup>13</sup>C NMR (125 MHz, CDCl<sub>3</sub>) 150.3, 136.6, 128.2, 118.9, 113.3, 109.7, 55.9, 47.1, 25.3, 23.7;  $v_{max}/cm^{-1}$  3475 (N-H), 3372 (N-H), 2939, 2851, 1616, 1581, 1510; HRMS (ESI)+: m/z calculated for [C<sub>12</sub>H<sub>18</sub>N<sub>2</sub>O<sub>3</sub>S + Na]<sup>+</sup> = 293.0930, observed 293.0935.

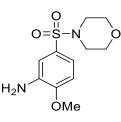
#### 2-Methoxy-5-((4-methylpiperazin-1-yl)sulfonyl)aniline (31d).



1-Methylpiperazine (84 µL, 0.76 mmol) was added dropwise at 0 °C to a suspension of sodium hydride (60% in mineral oil, 76 mg, 1.9 mmol) in DMF (2 mL). The reaction mixture at 0 °C over 20 minutes. A solution of 4-methoxy-3-(2,2,2was stirred trifluoroacetamido)benzenesulfonyl chloride 21 (0.200 g, 0.630 mmol) in DMF (1 mL) was added dropwise at 0 °C to the reaction mixture. The reaction mixture was warmed to room temperature and stirred over 2 hours. Ethanol (5 mL) was added dropwise at 0 °C to the reaction mixture, followed by water (5 mL) and aqueous HCl (37.5% w/v, 5 mL). The reaction mixture was heated under reflux for 18 hours. The reaction mixture was adjusted to pH 9 by the dropwise addition of aqueous NaOH (10% w/v) at room temperature, then concentrated in vacuo to remove ethanol. The mixture was diluted with ethyl acetate (25 mL), and the resultant aqueous layer discarded. The organic layer was washed with water (2 x 25 mL) and brine (25 mL), dried (MgSO<sub>4</sub>) and concentrated in vacuo. Purification by flash column chromatography (0 - 10% methanol in DCM) afforded **31d** (0.120 g, 65% yield).

LCMS (ESI+): m/z 286.3 [M + H]<sup>+</sup>, rt 0.47 minutes, 97%; <sup>1</sup>H NMR (500 MHz, (CD<sub>3</sub>)<sub>2</sub>SO) 6.99-6.95 (2H, m), 6.88 (1H, dd, J = 8.5, 2.3 Hz), 5.23 (2H, s), 3.84 (3H, s), 2.82 (4H, br s), 2.34 (4H, t, J = 4.4 Hz), 2.13 (3H, s); <sup>13</sup>C NMR (125 MHz, (CD<sub>3</sub>)<sub>2</sub>SO) 149.5, 138.3, 126.3, 116.1, 111.5, 109.9, 55.6, 53.6, 45.7, 45.3;  $v_{max}/cm^{-1}$  3481 (N-H), 3376 (N-H), 2919, 2842, 2795, 1609, 1576, 1516; HRMS (ESI)+: m/z calculated for [C<sub>12</sub>H<sub>19</sub>N<sub>3</sub>O<sub>3</sub>S + H]<sup>+</sup> = 286.1220, observed 286.1225.

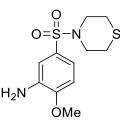
#### 2-Methoxy-5-(morpholinosulfonyl)aniline (31e).



Morpholine (66 µL, 0.76 mmol) was added dropwise at 0 °C to a suspension of sodium hydride (60% in mineral oil, 76 mg, 1.9 mmol) in DMF (2 mL). The reaction mixture was °C stirred at 0 over 20 minutes. А solution of 4-methoxy-3-(2,2,2trifluoroacetamido)benzenesulfonyl chloride 21 (0.200 g, 0.630 mmol) in DMF (1 mL) was added dropwise at 0 °C to the reaction mixture. The reaction mixture was warmed to room temperature and stirred over 2 hours. Ethanol (5 mL) was added dropwise at 0 °C to the reaction mixture, followed by water (5 mL) and aqueous HCl (37.5% w/v, 5 mL). The reaction mixture was heated under reflux for 18 hours. The reaction mixture was adjusted to pH 9 by the dropwise addition of aqueous NaOH (10% w/v) at room temperature, then concentrated in vacuo to remove ethanol. The mixture was diluted with ethyl acetate (25 mL), and the resultant aqueous layer discarded. The organic layer was washed with water (2 x 25 mL) and brine (25 mL), dried (MgSO<sub>4</sub>) and concentrated in vacuo. Purification by flash column chromatography (20 - 60%) ethyl acetate in petroleum ether) afforded **31e** (0.117 g, 68% yield).

LCMS (ESI+): m/z 273.2 [M + H]<sup>+</sup>, rt 1.40 minutes, >99%; <sup>1</sup>H NMR (500 MHz, (CD<sub>3</sub>)<sub>2</sub>SO) 7.01-6.96 (2H, m), 6.89 (1H, dd, J = 8.3, 2.3 Hz), 5.25 (2H, s), 3.85 (3H, s), 3.62 (4H, t, J = 4.8 Hz), 2.80 (4H, t, J = 4.7 Hz); <sup>13</sup>C NMR (125 MHz, (CD<sub>3</sub>)<sub>2</sub>SO) 149.6, 138.4, 125.9, 116.2, 111.5, 109.9, 65.3, 55.6, 45.9;  $\nu_{max}$ /cm<sup>-1</sup> 3486 (N-H), 3390 (N-H), 2924, 2864, 1691, 1611, 1507; HRMS (ESI)+: m/z calculated for [C<sub>11</sub>H<sub>16</sub>N<sub>2</sub>O<sub>4</sub>S + Na]<sup>+</sup> = 295.0723, observed 295.0719.

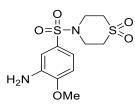
#### 2-Methoxy-5-(thiomorpholinosulfonyl)aniline (31f).



Thiomorpholine (76 µL, 0.76 mmol) was added dropwise at 0 °C to a suspension of sodium hydride (60% in mineral oil, 76 mg, 1.9 mmol) in DMF (2 mL). The reaction mixture was 0 °C stirred 20 minutes. solution 4-methoxy-3-(2,2,2at over А of trifluoroacetamido)benzenesulfonyl chloride 21 (0.200 g, 0.630 mmol) in DMF (1 mL) was added dropwise at 0 °C to the reaction mixture. The reaction mixture was warmed to room temperature and stirred over 2 hours. Ethanol (5 mL) was added dropwise at 0 °C to the reaction mixture, followed by water (5 mL) and aqueous HCl (37.5% w/v, 5 mL). The reaction mixture was heated under reflux for 17 hours. The reaction mixture was adjusted to pH 9 by the dropwise addition of aqueous NaOH (10% w/v) at room temperature, then concentrated in vacuo to remove ethanol. The mixture was diluted with ethyl acetate (50 mL), washed with water (3 x 25 mL) and brine (25 mL), dried (MgSO<sub>4</sub>) and concentrated in vacuo. Purification by flash column chromatography (0 - 50%) ethyl acetate in petroleum ether) afforded **31f** (0.126 g, 67% yield).

LCMS (ESI+): m/z 289.2 [M + H]<sup>+</sup>, rt 1.66 minutes, 96%; <sup>1</sup>H NMR (400 MHz, CDCl<sub>3</sub>) 7.11 (1H, dd, J = 8.4, 2.2 Hz), 7.02 (1H, d, J = 2.2 Hz), 6.83 (1H, d, J = 8.4 Hz), 4.02 (2H, br s), 3.91 (3H, s), 3.31 (4H, t, J = 4.9 Hz), 2.69 (4H, t, J = 5.2 Hz); <sup>13</sup>C NMR (100 MHz, CDCl<sub>3</sub>) 150.5, 137.0, 128.6, 118.5, 112.8, 109.8, 55.9, 48.1, 27.5;  $v_{max}/cm^{-1}$  3489 (N-H), 3389 (N-H), 2970, 2914, 2852, 1730, 1611, 1577, 1512; HRMS (ESI)+: m/z calculated for [C<sub>11</sub>H<sub>16</sub>N<sub>2</sub>O<sub>3</sub>S<sub>2</sub> + H]<sup>+</sup> = 289.0675, observed 289.0688.

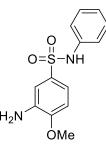
#### 4-((3-Amino-4-methoxyphenyl)sulfonyl)thiomorpholine 1,1-dioxide (31g).



Triethylamine (0.66 mL, 4.7 mmol) and DCM (20 mL) were added to a mixture of thiomorpholine 1,1-dioxide (0.153)g, 1.13 mmol), 4-methoxy-3-(2,2,2trifluoroacetamido)benzenesulfonyl chloride 21 (0.300 g, 0.944 mmol) and DMAP (35 mg, 0.28 mmol). The reaction mixture was stirred over 30 minutes, then concentrated in vacuo. Ethanol (30 mL), water (30 mL) and aqueous HCl (37.5% w/v, 30 mL) were added, and the reaction mixture heated under reflux for 3 hours. The reaction mixture was concentrated in vacuo to remove ethanol, then adjusted to pH 14 by the dropwise addition of aqueous NaOH (10% w/v). The product was extracted into DCM (3 x 100 mL). The combined organic extracts were washed (brine), dried (MgSO<sub>4</sub>) and concentrated in vacuo. Purification by flash column chromatography (20 - 70%) ethyl acetate in petroleum ether, 0 - 7% methanol in DCM) afforded **31g** (0.250 g, 80% yield).

LCMS (ESI+): m/z 321.2 [M + H]<sup>+</sup>, rt 1.44 minutes, 97%; <sup>1</sup>H NMR (400 MHz, (CD<sub>3</sub>)<sub>2</sub>SO) 7.03-6.92 (3H, m), 5.27 (2H, s), 3.85 (3H, s), 3.42-3.30 (4H, m), 3.22 (4H, t, J = 5.0 Hz); <sup>13</sup>C NMR (100 MHz, (CD<sub>3</sub>)<sub>2</sub>SO) 150.1, 138.9, 127.4, 116.2, 111.0, 110.4, 55.9, 50.2, 45.3;  $v_{max}/cm^{-1}$  3458 (N-H), 3369 (N-H), 2907, 2849, 1616, 1579, 1510; HRMS (ESI)+: m/z calculated for [C<sub>11</sub>H<sub>16</sub>N<sub>2</sub>O<sub>5</sub>S<sub>2</sub> + Na]<sup>+</sup> = 343.0393, observed 343.0394.

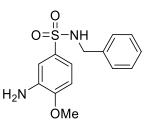
#### 3-Amino-4-methoxy-N-phenylbenzenesulfonamide (31h).



Aniline (43 µL, 0.47 mmol) was added dropwise at 0 °C to a suspension of sodium hydride (60% in mineral oil, 57 mg, 1.4 mmol) in DMF (1 mL). The reaction mixture was stirred at 0 °C over 20 minutes. A solution of 4-methoxy-3-(2,2,2-trifluoroacetamido)benzenesulfonyl chloride **21** (0.150 g, 0.472 mmol) in DMF (2 mL) was added dropwise at 0 °C to the reaction mixture. The reaction mixture was warmed to room temperature and stirred over 1 hour. Ethanol (5 mL) was added dropwise at 0 °C to the reaction mixture, followed by water (5 mL) and aqueous HCl (37.5% w/v, 5 mL). The reaction mixture was heated under reflux for 10 hours. The reaction mixture was adjusted to pH 9 by the dropwise addition of aqueous NaOH (10% w/v) at room temperature, then concentrated *in vacuo* to remove ethanol. The product was extracted into DCM (3 x 25 mL). The combined organic extracts were washed (brine), dried (MgSO<sub>4</sub>) and concentrated *in vacuo*. Purification by flash column chromatography (0 – 75% ethyl acetate in petroleum ether) afforded **31h** (50 mg, 37% yield).

LCMS (ESI+): m/z 279.2 [M + H]<sup>+</sup>, (ESI-): m/z 277.1 [M - H]<sup>-</sup>, rt 1.77 minutes, 97%; <sup>1</sup>H NMR (400 MHz, CDCl<sub>3</sub>) 7.25-7.19 (2H, m), 7.16 (1H, dd, J = 8.4, 2.3 Hz), 7.12-7.04 (4H, m), 6.82 (1H, s), 6.72 (1H, d, J = 8.5 Hz), 3.85 (3H, s), 3.54 (1H, br s); <sup>13</sup>C NMR (100 MHz, CDCl<sub>3</sub>) 150.7, 136.9, 136.7, 131.0, 129.4, 125.2, 121.6, 118.7, 112.7, 109.6, 55.8;  $v_{max}/cm^{-1}$  3380 (N-H), 3250 (N-H), 1615, 1598, 1508; HRMS (ESI)+: m/z calculated for [C<sub>13</sub>H<sub>14</sub>N<sub>2</sub>O<sub>3</sub>S + H]<sup>+</sup> = 279.0798, observed 279.0796.

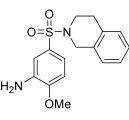
#### 3-Amino-N-benzyl-4-methoxybenzenesulfonamide (31i).



Benzylamine (52 µL, 0.47 mmol) was added dropwise at 0 °C to a suspension of sodium hydride (60% in mineral oil, 57 mg, 1.4 mmol) in DMF (1 mL). The reaction mixture was minutes. stirred 0 °C 20 solution at over А of 4-methoxy-3-(2,2,2trifluoroacetamido)benzenesulfonyl chloride 21 (0.150 g, 0.472 mmol) in DMF (2 mL) was added dropwise at 0 °C to the reaction mixture. The reaction mixture was warmed to room temperature and stirred over 1 hour. Ethanol (5 mL) was added dropwise at 0 °C to the reaction mixture, followed by water (5 mL) and aqueous HCl (37.5% w/v, 5 mL). The reaction mixture was heated under reflux for 10 hours. The reaction mixture was adjusted to pH 7 by the dropwise addition of aqueous NaOH (10% w/v) at room temperature, then concentrated in vacuo to remove ethanol. The product was extracted into DCM (3 x 25 mL). The combined organic extracts were washed (brine), dried (MgSO<sub>4</sub>) and concentrated in vacuo. Purification by flash column chromatography (0 - 10% methanol in DCM) afforded 31i (89 mg, 59% yield).

LCMS (ESI+): m/z 293.2 [M + H]<sup>+</sup>, (ESI-): m/z 291.1 [M - H]<sup>-</sup>, rt 1.80 minutes, 92%; <sup>1</sup>H NMR (400 MHz, CDCl<sub>3</sub>) 7.31-7.18 (6H, m), 7.16 (1H, d, J = 2.3 Hz), 6.82 (1H, d, J = 8.5 Hz), 4.59 (1H, t, J = 6.2 Hz), 4.08 (2H, d, J = 6.3 Hz), 3.91 (3H, s); <sup>13</sup>C NMR (100 MHz, CDCl<sub>3</sub>) 150.5, 137.0, 136.6, 131.6, 128.8, 128.1, 128.0, 118.4, 112.6, 109.8, 55.9, 47.5; <sup>1</sup>H NMR spectroscopic data consistent with literature.<sup>4</sup>

5-((3,4-Dihydroisoquinolin-2(1H)-yl)sulfonyl)-2-methoxyaniline (31j).



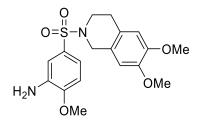
1,2,3,4-Tetrahydroisoquinoline (95 µL, 0.76 mmol) was added dropwise at 0 °C to a suspension of sodium hydride (60% in mineral oil, 76 mg, 1.9 mmol) in DMF (2 mL). The reaction mixture was stirred at 0 °C over 20 minutes. A solution of 4-methoxy-3-(2,2,2trifluoroacetamido)benzenesulfonyl chloride 21 (0.200 g, 0.630 mmol) in DMF (1 mL) was added dropwise at 0 °C to the reaction mixture. The reaction mixture was warmed to room temperature and stirred over 1 hour. Ethanol (5 mL) was added dropwise at 0 °C to the reaction mixture, followed by water (5 mL) and aqueous HCl (37.5% w/v, 5 mL). The reaction mixture was heated under reflux for 24 hours, then further ethanol (10 mL), water (10 mL) and aqueous HCl (37.5% w/v, 10 mL) were added. The reaction mixture was heated under reflux for 24 hours. The reaction mixture was adjusted to pH 10 by the dropwise addition of aqueous NaOH (10% w/v) at room temperature, then concentrated in vacuo to remove ethanol. The mixture was diluted with ethyl acetate (50 mL), and the resultant aqueous layer discarded. The organic layer was washed with water (2 x 50 mL) and brine (50 mL), dried (MgSO<sub>4</sub>) and concentrated in vacuo. Purification by flash column chromatography (0 - 30% ethyl acetate in petroleum ether) afforded 31j (0.146 g, 73% yield).

LCMS (ESI+): m/z 319.2 [M + H]<sup>+</sup>, rt 1.94 minutes, >99%; <sup>1</sup>H NMR (400 MHz, (CD<sub>3</sub>)<sub>2</sub>SO) 7.18-7.09 (4H, m), 7.07 (1H, d, J = 1.9 Hz), 7.02-6.94 (2H, m), 5.23 (2H, s), 4.10 (2H, s), 3.83 (3H, s), 3.20 (2H, t, J = 5.9 Hz), 2.86 (2H, t, J = 5.9 Hz); <sup>13</sup>C NMR (100 MHz, (CD<sub>3</sub>)<sub>2</sub>SO) 149.5, 138.4, 133.0, 131.7, 128.7, 127.1, 126.6, 126.4, 126.1, 116.1, 111.4, 110.0,

S17

55.6, 47.3, 43.6, 28.2;  $\nu_{max}/cm^{-1}$  3457 (N-H), 3363 (N-H), 1624, 1583, 1505; HRMS (ESI)+: m/z calculated for  $[C_{16}H_{18}N_2O_3S + H]^+ = 319.1111$ , observed 319.1122.

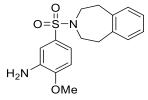
#### 5-((6,7-Dimethoxy-3,4-dihydroisoquinolin-2(1H)-yl)sulfonyl)-2-methoxyaniline (31k).



6,7-Dimethoxy-1,2,3,4-tetrahydroisoquinoline hydrochloride (0.174 g, 0.756 mmol) was added portionwise at 0 °C to a suspension of sodium hydride (60% in mineral oil, 0.126 g, 3.15 mmol) in DMF (3 mL). The reaction mixture was stirred at 0 °C over 20 minutes. A solution of 4-methoxy-3-(2,2,2-trifluoroacetamido)benzenesulfonyl chloride **21** (0.200 g, 0.630 mmol) in DMF (2 mL) was added dropwise at 0 °C to the reaction mixture. The reaction mixture was warmed to room temperature and stirred over 1 hour. Ethanol (15 mL) was added dropwise at 0 °C to the reaction mixture. The reaction mixture was warmed to room temperature, followed by water (15 mL) and aqueous HCl (37.5% w/v, 15 mL). The reaction mixture was heated under reflux for 20 hours. The reaction mixture was concentrated *in vacuo* to remove ethanol, then adjusted to pH 14 by the dropwise addition of aqueous NaOH (10% w/v). The mixture was diluted with ethyl acetate (50 mL), and the resultant aqueous layer discarded. The organic layer was washed with water (2 x 50 mL) and brine (50 mL), dried (MgSO<sub>4</sub>) and concentrated *in vacuo*. Purification by flash column chromatography (0 – 100% ethyl acetate in petroleum ether) afforded **31k** (0.194 g, 81% yield).

LCMS (ESI+): m/z 379.3 [M + H]<sup>+</sup>, rt 1.80 minutes, >99%; <sup>1</sup>H NMR (400 MHz, CDCl<sub>3</sub>) 7.21 (1H, dd, J = 8.4, 2.2 Hz), 7.13 (1H, d, J = 2.2 Hz), 6.84 (1H, d, J = 8.4 Hz), 6.55 (1H, s), 6.50 (1H, s), 4.15 (2H, s), 4.01 (2H, br s), 3.90 (3H, s), 3.82 (3H, s), 3.81 (3H, s), 3.31 (2H, t, J = 5.9 Hz), 2.84 (2H, t, J = 5.8 Hz); <sup>13</sup>C NMR (100 MHz, CDCl<sub>3</sub>) 150.5, 147.9, 147.8, 136.8, 128.1, 125.2, 123.8, 118.9, 113.2, 111.4, 109.8, 109.2, 56.1, 56.0, 55.9, 47.5, 44.0, 28.7;  $v_{max}/cm^{-1}$  3483 (N-H), 3365 (N-H), 2966, 2930, 2842, 1661, 1611, 1578, 1512; HRMS (ESI)+: m/z calculated for  $[C_{18}H_{22}N_2O_5S + Na]^+ = 401.1142$ , observed 401.1124.

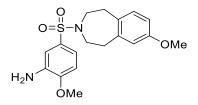
#### 2-Methoxy-5-((1,2,4,5-tetrahydro-3H-benzo[d]azepin-3-yl)sulfonyl)aniline (311).



A solution of 2,3,4,5-tetrahydro-1H-benzo[d]azepine (0.167 g, 1.13 mmol) in DMF (1 mL) was added dropwise at 0 °C to a suspension of sodium hydride (60% in mineral oil, 0.113 g, 2.83 mmol) in DMF (2 mL). The reaction mixture was stirred at 0 °C over 20 minutes. A solution of 4-methoxy-3-(2,2,2-trifluoroacetamido)benzenesulfonyl chloride **21** (0.300 g, 0.944 mmol) in DMF (2 mL) was added dropwise at 0 °C to the reaction mixture. The reaction mixture was warmed to room temperature and stirred over 30 minutes. Ethanol (30 mL) was added dropwise at 0 °C to the reaction mixture. The reaction mixture was warmed to room temperature and stirred over 30 minutes. Ethanol (30 mL) was added dropwise at 0 °C to the reaction mixture (30 mL) and aqueous HCl (37.5% w/v, 30 mL). The reaction mixture was heated under reflux for 15 hours. The reaction mixture was concentrated *in vacuo* to remove ethanol, then adjusted to pH 8 by the dropwise addition of aqueous NaOH (10% w/v). The mixture was diluted with ethyl acetate (100 mL), and the resultant aqueous layer discarded. The organic layer was washed with water (2 x 100 mL) and brine (100 mL), dried (MgSO4) and concentrated *in vacuo*. Purification by flash column chromatography (0 – 50% ethyl acetate in petroleum ether) afforded **311** (0.131 g, 42% yield).

LCMS (ESI+): m/z 333.2 [M + H]<sup>+</sup>, rt 2.07 minutes, >99%; <sup>1</sup>H NMR (500 MHz, (CD<sub>3</sub>)<sub>2</sub>SO) 7.10 (4H, s), 7.00-6.96 (1H, m), 6.93-6.88 (2H, m), 5.17 (2H, s), 3.80 (3H, s), 3.17-3.06 (4H, m), 2.96-2.87 (4H, m); <sup>13</sup>C NMR (125 MHz, (CD<sub>3</sub>)<sub>2</sub>SO) 149.3, 140.5, 138.3, 129.1, 129.0, 126.5, 115.5, 110.9, 109.9, 55.5, 48.2, 35.6;  $v_{max}/cm^{-1}$  3459 (N-H), 3367 (N-H), 2906, 2850, 1615, 1579, 1509; HRMS (ESI)+: m/z calculated for  $[C_{17}H_{20}N_2O_3S + Na]^+ = 355.1087$ , observed 355.1085.

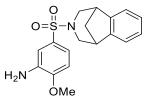
2-Methoxy-5-((7-methoxy-1,2,4,5-tetrahydro-3H-benzo[d]azepin-3-yl)sulfonyl)aniline (31m).



Triethylamine (0.29 mL, 2.1 mmol) and DCM (10 mL) were added to a mixture of 7methoxy-2,3,4,5-tetrahydro-1H-benzo[d]azepine hydrochloride (96 mg, 0.45 mmol), 4methoxy-3-(2,2,2-trifluoroacetamido)benzenesulfonyl chloride **21** (0.130 g, 0.409 mmol) and DMAP (10 mg, 0.082 mmol). The reaction mixture was stirred over 1 hour, then concentrated *in vacuo*. Ethanol (30 mL), water (30 mL) and aqueous HCl (37.5% w/v, 30 mL) were added, and the reaction mixture heated under reflux for 3 hours. The reaction mixture was adjusted to pH 10 by the dropwise addition of Na<sub>2</sub>CO<sub>3</sub> solution at 0 °C and extracted into DCM (3 x 100 mL). The combined organic extracts were washed (brine), dried (MgSO<sub>4</sub>) and concentrated *in vacuo*. Purification by flash column chromatography (20 – 50% ethyl acetate in petroleum ether) afforded **31m** (0.111 g, 75% yield).

LCMS (ESI+): m/z 363.3 [M + H]<sup>+</sup>, rt 2.01 minutes, >99%; <sup>1</sup>H NMR (500 MHz, (CD<sub>3</sub>)<sub>2</sub>SO) 7.00 (1H, d, J = 8.3 Hz), 6.97 (1H, d, J = 1.9 Hz), 6.93-6.87 (2H, m), 6.69 (1H, d, J = 2.7 Hz), 6.64 (1H, dd, J = 8.3, 2.7 Hz), 5.17 (2H, s), 3.80 (3H, s), 3.67 (3H, s), 3.16-3.02 (4H, m), 2.91-2.77 (4H, m); <sup>13</sup>C NMR (125 MHz, (CD<sub>3</sub>)<sub>2</sub>SO) 157.8, 149.3, 141.8, 138.4, 132.5, 130.2, 129.0, 115.6, 115.0, 111.2, 110.9, 109.9, 55.6, 55.0, 48.7, 48.2, 35.8, 34.7;  $\nu_{max}/cm^{-1}$  3474 (N- H), 3443, 3367 (N-H), 2944, 2906, 2845, 1613, 1579, 1506; HRMS (ESI)+: m/z calculated for  $[C_{18}H_{22}N_2O_4S + Na]^+ = 385.1192$ , observed 385.1192.

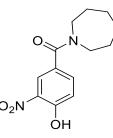
2-Methoxy-5-((1,2,4,5-tetrahydro-3H-1,5-methanobenzo[d]azepin-3-yl)sulfonyl)aniline (31n).



Triethylamine (0.33 mL, 2.4 mmol) and DCM (10 mL) were added to a mixture of 2,3,4,5tetrahydro-1H-1,5-methano-3-benzazepine hydrochloride (0.102 g, 0.519 mmol), 4-methoxy-3-(2,2,2-trifluoroacetamido)benzenesulfonyl chloride **21** (0.150 g, 0.472 mmol) and DMAP (12 mg, 0.094 mmol). The reaction mixture was stirred over 1 hour, then concentrated *in vacuo*. Ethanol (30 mL), water (30 mL) and aqueous HCl (37.5% w/v, 30 mL) were added, and the reaction mixture heated under reflux for 16 hours. The reaction mixture was adjusted to pH 10 by the dropwise addition of Na<sub>2</sub>CO<sub>3</sub> solution at 0 °C and extracted into DCM (3 x 100 mL). The combined organic extracts were washed (brine), dried (MgSO<sub>4</sub>) and concentrated *in vacuo*. Purification by flash column chromatography (0 – 50% ethyl acetate in petroleum ether) afforded **31n** (0.118 g, 65% yield).

LCMS (ESI+): m/z 345.2 [M + H]<sup>+</sup>, rt 2.05 minutes, >99%; <sup>1</sup>H NMR (500 MHz, (CD<sub>3</sub>)<sub>2</sub>SO) 7.25-7.14 (4H, m), 6.88 (1H, d, J = 8.5 Hz), 6.84 (1H, d, J = 2.3 Hz), 6.68 (1H, dd, J = 8.3, 2.3 Hz), 5.14 (2H, s), 3.83 (3H, s), 3.46-3.38 (2H, m), 3.23-3.16 (2H, m), 2.74 (2H, dd, J = 10.7, 1.3 Hz), 2.14-2.04 (1H, m), 1.50 (1H, d, J = 10.8 Hz); <sup>13</sup>C NMR (125 MHz, (CD<sub>3</sub>)<sub>2</sub>SO) 149.2, 144.4, 138.1, 128.0, 126.9, 122.4, 115.6, 111.2, 109.8, 55.6, 49.3, 41.5 (1 peak missing);  $v_{max}/cm^{-1}$  3455 (N-H), 3364 (N-H), 2950, 2854, 1733, 1621, 1578, 1509; HRMS (ESI)+: m/z calculated for [C<sub>18</sub>H<sub>20</sub>N<sub>2</sub>O<sub>3</sub>S + Na]<sup>+</sup> = 367.1087, observed 367.1092.

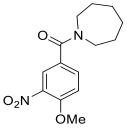
#### Azepan-1-yl(4-hydroxy-3-nitrophenyl)methanone (33).



T3P<sup>®</sup> (50 wt. % in DMF, 3.3 mL, 5.5 mmol) and *N*,*N*-diisopropylethylamine (0.95 mL, 5.5 mmol) were added to a solution of 4-hydroxy-3-nitrobenzoic acid **32** (0.500 g, 2.73 mmol) and hexamethyleneimine (0.61 mL, 5.5 mmol) in DMF (2 mL). The reaction mixture was stirred over 1 day, then diluted with water (15 mL), adjusted to pH 2 and extracted into DCM (3 x 20 mL). The combined organic extracts were dried (MgSO<sub>4</sub>) and concentrated *in vacuo*. Purification by flash column chromatography (0 – 10% methanol in DCM) afforded **33** (0.174 g, 24% yield).

LCMS (ESI+): m/z 265.3 [M + H]<sup>+</sup>, (ESI-): m/z 263.2 [M - H]<sup>-</sup>, rt 1.84 minutes, >99%; <sup>1</sup>H NMR (400 MHz, CD<sub>3</sub>CN) 10.34 (1H, br s), 8.10 (1H, d, J = 2.0 Hz), 7.65 (1H, dd, J = 8.7, 2.2 Hz), 7.20 (1H, d, J = 8.6 Hz), 3.58 (2H, t, J = 5.7 Hz), 3.37 (2H, t, J = 5.4 Hz), 1.83-1.71 (2H, m), 1.68-1.51 (6H, m); <sup>13</sup>C NMR (100 MHz, CD<sub>3</sub>CN) 169.3, 155.8, 136.8, 134.5, 130.8, 124.4, 120.9, 50.5, 46.9, 30.0, 28.4, 28.0, 27.0;  $v_{max}/cm^{-1}$  2927, 2857, 1623 (C=O), 1531 (N=O), 1350 (N=O); HRMS (ESI)+: m/z calculated for [C<sub>13</sub>H<sub>16</sub>N<sub>2</sub>O<sub>4</sub> + H]<sup>+</sup> = 265.1183, observed 265.1184.

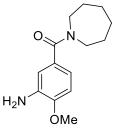
#### Azepan-1-yl(4-methoxy-3-nitrophenyl)methanone (34).



Dimethyl sulfate (0.115 mL, 1.21 mmol) was added to a suspension of azepan-1-yl(4-hydroxy-3-nitrophenyl)methanone **33** (0.160 g, 0.605 mmol) and potassium carbonate (0.167 g, 1.21 mmol) in acetone (5 mL). The reaction mixture was heated under reflux for 2 hours. The reaction mixture was diluted with water (15 mL) at 0 °C, then concentrated *in vacuo* to remove acetone. The product was extracted into DCM (3 x 20 mL). The combined organic extracts were dried (MgSO<sub>4</sub>) and concentrated *in vacuo*. Purification by flash column chromatography (40 – 100% ethyl acetate in petroleum ether) afforded **34** (0.129 g, 77% yield).

LCMS (ESI+): m/z 279.3 [M + H]<sup>+</sup>, rt 1.90 minutes, >99%; <sup>1</sup>H NMR (400 MHz, CD<sub>3</sub>CN) 7.83 (1H, d, J = 2.1 Hz), 7.62 (1H, dd, J = 8.6, 2.1 Hz), 7.27 (1H, d, J = 8.7 Hz), 3.96 (3H, s), 3.58 (2H, t, J = 5.7 Hz), 3.37 (2H, t, J = 5.5 Hz), 1.83-1.71 (2H, m), 1.67-1.50 (6H, m); <sup>13</sup>C NMR (100 MHz, CD<sub>3</sub>CN) 169.4, 153.9, 140.1, 133.6, 130.7, 124.7, 114.9, 57.6, 50.5, 46.8, 30.0, 28.5, 28.0, 27.0;  $v_{max}/cm^{-1}$  2928, 2854, 1615 (C=O), 1530 (N=O), 1350 (N=O); HRMS (ESI)+: m/z calculated for [C<sub>14</sub>H<sub>18</sub>N<sub>2</sub>O<sub>4</sub> + H]<sup>+</sup> = 279.1339, observed 279.1345.

#### (3-Amino-4-methoxyphenyl)(azepan-1-yl)methanone (35).



Sodium borohydride (22 mg, 0.59 mmol) was added portionwise at 0 °C to a suspension of  $NiCl_2 \cdot 6H_2O$  (47 mg, 0.20 mmol) in methanol (1 mL). The reaction mixture was warmed to room temperature and stirred over 20 minutes. A solution of azepan-1-yl(4-methoxy-3-nitrophenyl)methanone **34** (0.109 g, 0.392 mmol) in methanol (1 mL) was added at 0 °C to the reaction mixture, followed by sodium borohydride (52 mg, 1.4 mmol). The reaction

mixture was warmed to room temperature and stirred over 1 hour, then further sodium borohydride (30 mg, 0.78 mmol) was added at 0 °C. The reaction mixture was warmed to room temperature and stirred over 30 minutes. Water (15 mL) was added at 0 °C, and the reaction mixture filtered through celite. The filtrate was extracted into DCM (3 x 20 mL). The combined organic extracts were dried (MgSO<sub>4</sub>) and concentrated *in vacuo*. Purification by flash column chromatography (20 – 100% ethyl acetate in petroleum ether) afforded **35** (62 mg, 64% yield).

LCMS (ESI+): m/z 249.3 [M + H]<sup>+</sup>, rt 1.61 minutes, >99%; <sup>1</sup>H NMR (500 MHz, CD<sub>3</sub>CN) 6.80 (1H, d, J = 8.1 Hz), 6.65 (1H, d, J = 2.0 Hz), 6.62 (1H, dd, J = 8.1, 2.1 Hz), 4.16 (2H, br s), 3.83 (3H, s), 3.61-3.48 (2H, m), 3.44-3.29 (2H, m), 1.82-1.67 (2H, m), 1.66-1.48 (6H, m); <sup>13</sup>C NMR (125 MHz, CD<sub>3</sub>CN) 172.2, 148.3, 138.0, 131.5, 116.6, 113.3, 110.8, 56.2, 50.4, 46.6, 30.2, 28.5, 28.1, 27.0;  $v_{max}/cm^{-1}$  3466 (N-H), 3330 (N-H), 2922, 2853, 1608 (C=O), 1584, 1516; HRMS (ESI)+: m/z calculated for [C<sub>14</sub>H<sub>20</sub>N<sub>2</sub>O<sub>2</sub> + H]<sup>+</sup> = 249.1598, observed 249.1600.

#### References

- Kasbekar, M.; Fischer, G.; Mott, B. T.; Yasgar, A.; Hyvönen, M.; Boshoff, H. I. M.; Abell, C.; Barry, C. E.; Thomas, C. J. Selective small molecule inhibitor of the Mycobacterium tuberculosis fumarate hydratase reveals an allosteric regulatory site. *Proc. Natl. Acad. Sci.* U. S. A. 2016, 113, 7503-7508.
- Agrawal, M.; Kharkar, P.; Moghe, S.; Mahajan, T.; Deka, V.; Thakkar, C.; Nair, A.; Mehta, C.; Bose, J.; Kulkarni-Almeida, A.; Bhedi, D.; Vishwakarma, R. A. Discovery of thiazolyl-phthalazinone acetamides as potent glucose uptake activators via high-throughput screening. *Bioorg. Med. Chem. Lett.* 2013, *23*, 5740-5743.

- Nirogi, R.; Shinde, A.; Daulatabad, A.; Kambhampati, R.; Gudla, P.; Shaik, M.; Gampa, M.; Balasubramaniam, S.; Gangadasari, P.; Reballi, V.; Badange, R.; Bojja, K.; Subramanian, R.; Bhyrapuneni, G.; Muddana, N.; Jayarajan, P. Design, synthesis, and pharmacological evaluation of piperidin-4-yl amino aryl sulfonamides: Novel, potent, selective, orally active, and brain penetrant 5-HT<sub>6</sub> receptor antagonists. *J. Med. Chem.* 2012, *55*, 9255-9269.
- Nirogi, R. V. S.; Daulatabad, A. V.; Parandhama, G.; Mohammad, S.; Sastri, K. R.; Shinde, A. K.; Dubey, P. K. Synthesis and pharmacological evaluation of aryl aminosulfonamide derivatives as potent 5-HT(6) receptor antagonists. *Bioorg. Med. Chem. Lett.* 2010, 20, 4440-4443.

## **Biochemical Assay Dose-response Curves**

Figure S1: Dose-response curves for 1 and 15g, with data points representing an average of replicates (n = 6) and error bars indicating standard errors of the mean.

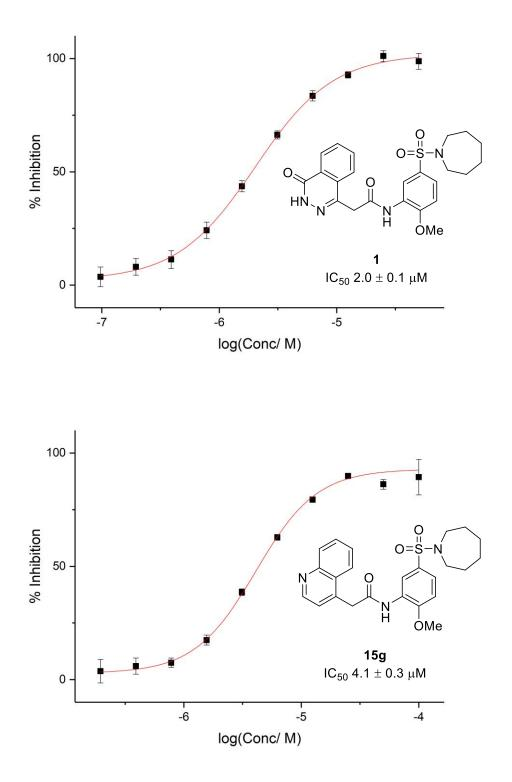


Figure S2: Dose-response curves for 16a and 16b, with data points representing an average of replicates (n = 6) and error bars indicating standard errors of the mean.

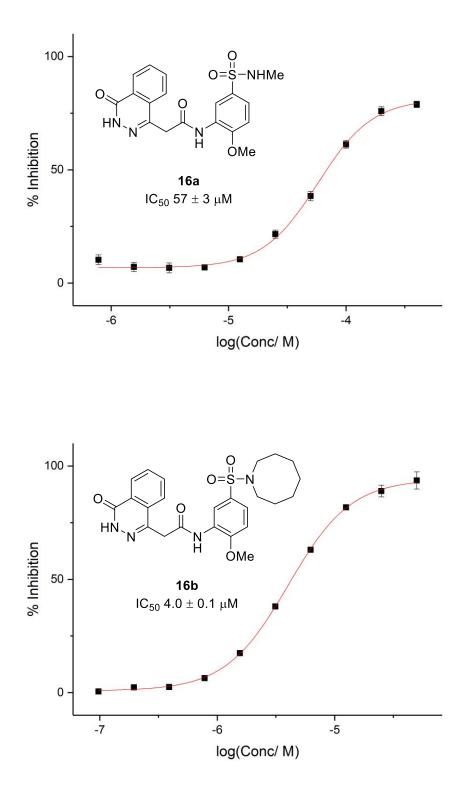


Figure S3: Dose-response curves for 16c and 16d, with data points representing an average of replicates (n = 6) and error bars indicating standard errors of the mean.

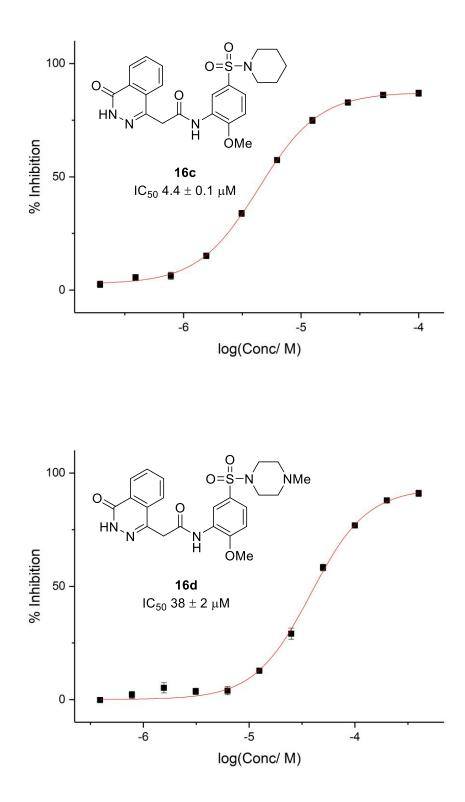


Figure S4: Dose-response curves for 16e and 16f, with data points representing an average of replicates (n = 6) and error bars indicating standard errors of the mean.

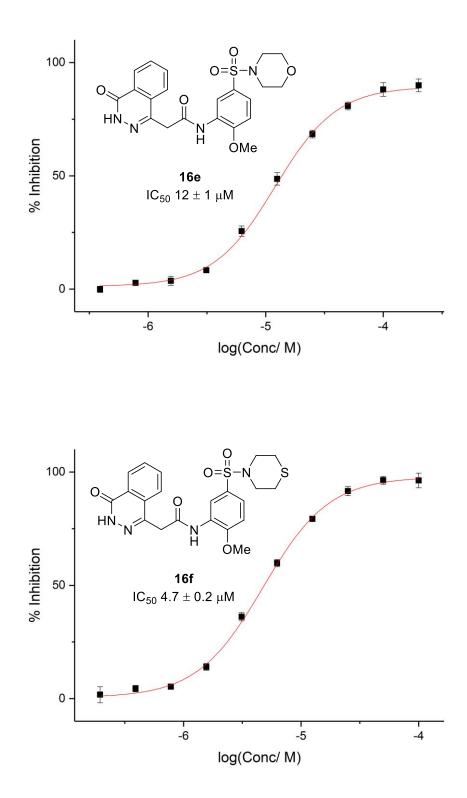


Figure S5: Dose-response curves for 16g and 16h, with data points representing an average of replicates (n = 6) and error bars indicating standard errors of the mean.

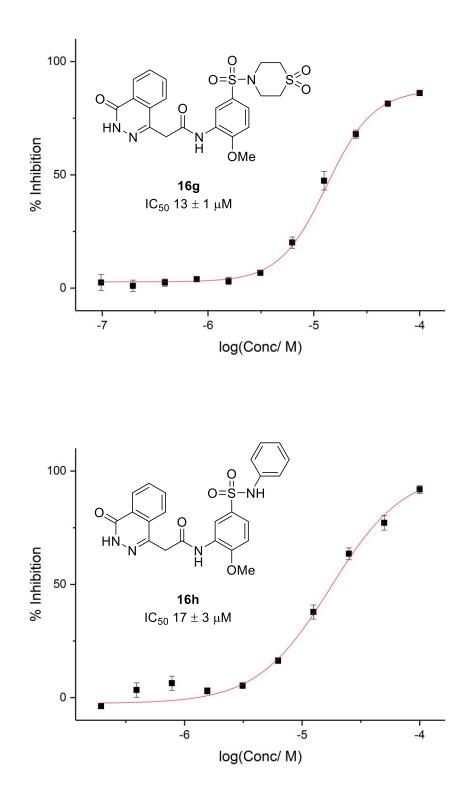


Figure S6: Dose-response curves for 16j and 16k, with data points representing an average of replicates (n = 6) and error bars indicating standard errors of the mean.

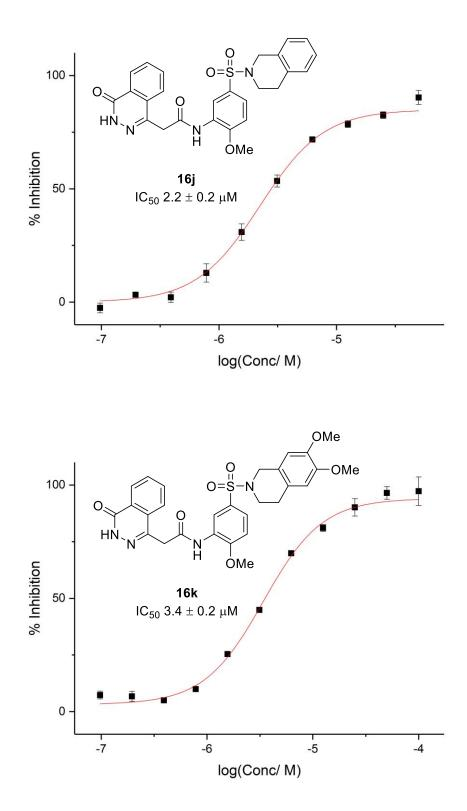
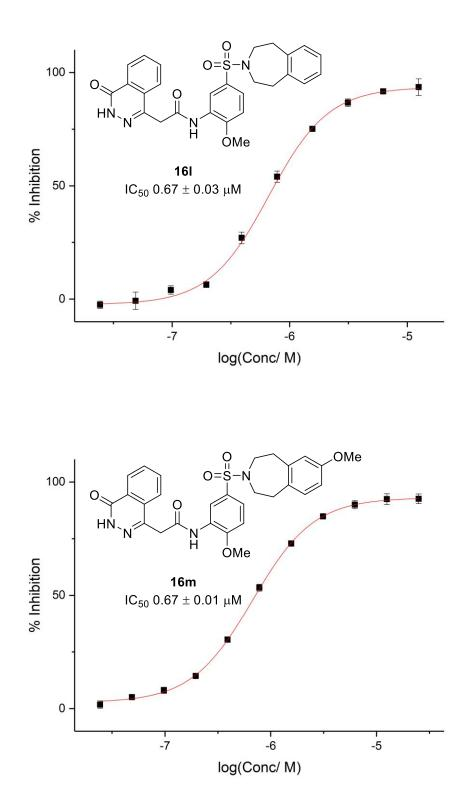
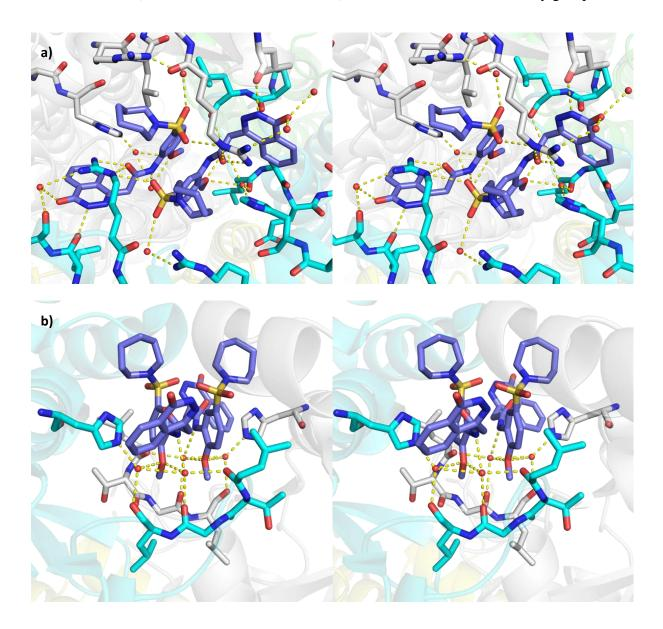


Figure S7: Dose-response curves for 16l and 16m, with data points representing an average of replicates (n = 6) and error bars indicating standard errors of the mean.

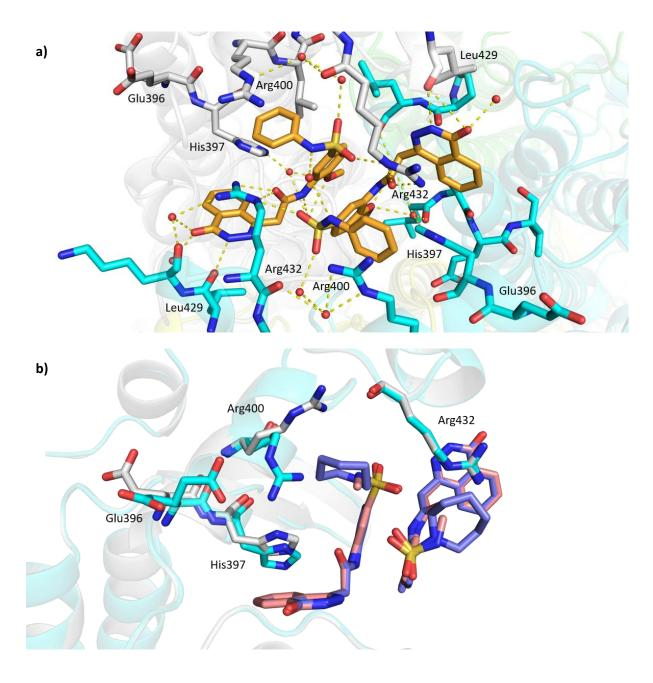


## X-ray Crystallography

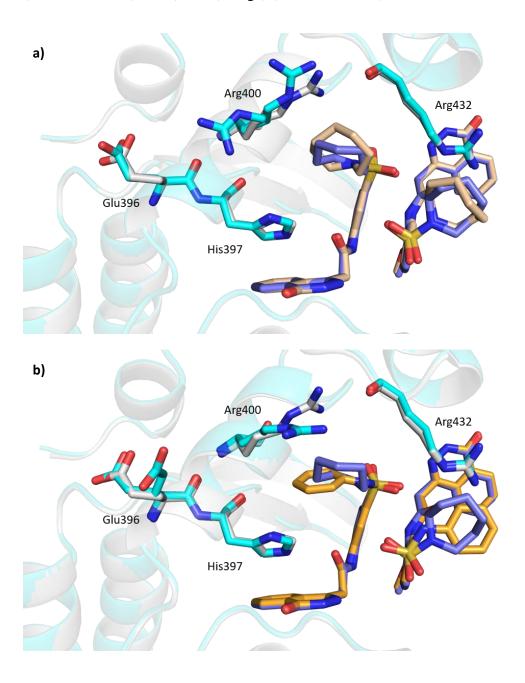
**Figure S8:** Stereo views of the X-ray crystal structure of *Mtb* fumarase in complex with **1** (PDB code 5F91, subunit A = white, subunit B = green, subunit C = cyan, subunit D = yellow, **1** = lilac), illustrating the interactions (yellow dashed lines) of **1** in the allosteric site with a focus on a) the whole allosteric site and b) the interactions of the methoxy group of **1**.



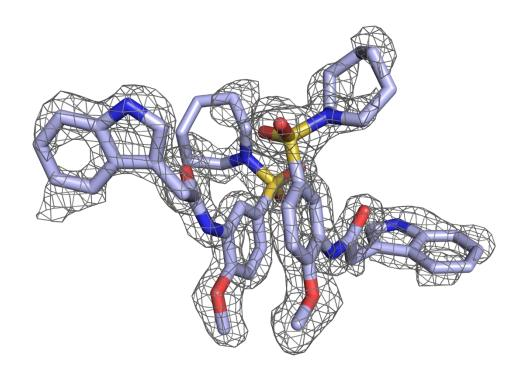
**Figure S9:** a) X-ray crystal structure of *Mtb* fumarase in complex with **16h** (PDB code 6S7S, subunit A = white, subunit B = green, subunit C = cyan, subunit D = yellow, **16h** = orange), illustrating the interactions (yellow dashed lines) of the ligand in the allosteric site. b) Overlay of the X-ray crystal structure of *Mtb* fumarase in complex with **1** (PDB code 5F91, subunit A = white, subunits B to D not shown, **1** = lilac) with the structure in complex with **16a** (PDB code 6S7K, subunit A = cyan, subunits B to D not shown, **16a** = light pink).



**Figure S10:** Overlays of the X-ray crystal structure of *Mtb* fumarase in complex with **1** (PDB code 5F91, subunit A = white, subunits B to D not shown, **1** = lilac) with the structures of *Mtb* fumarase (subunit A = cyan, subunits B to D not shown) in complex with a) **16b** (beige) (PDB code 6S43) and b) **16h** (orange) (PDB code 6S7S).

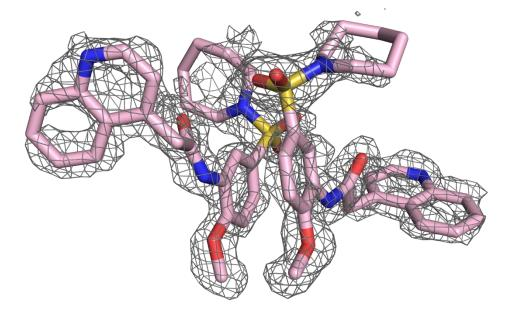


**Figure S11:** Omit  $F_o$ - $F_c$  electron density maps (gray mesh) contoured to  $2\sigma$  for ligands a) **15a** and b) **15g** from the X-ray crystal structures in complex with *Mtb* fumarase.

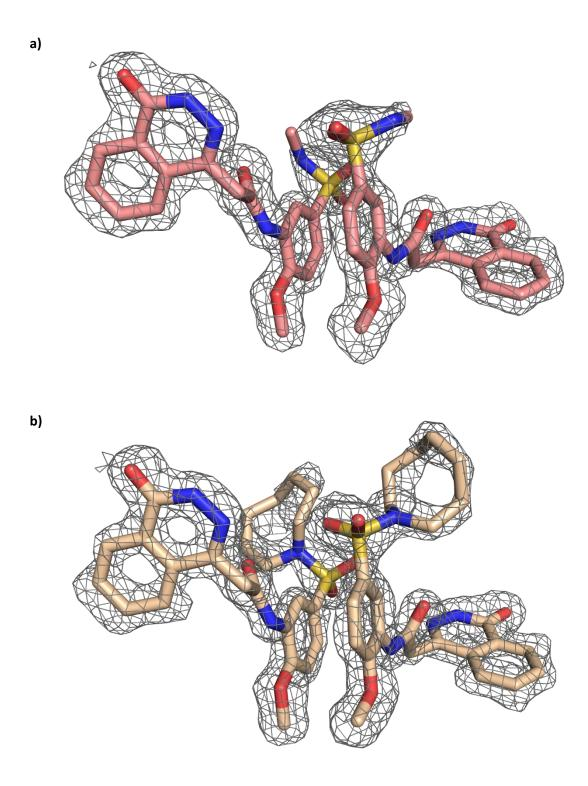


b)

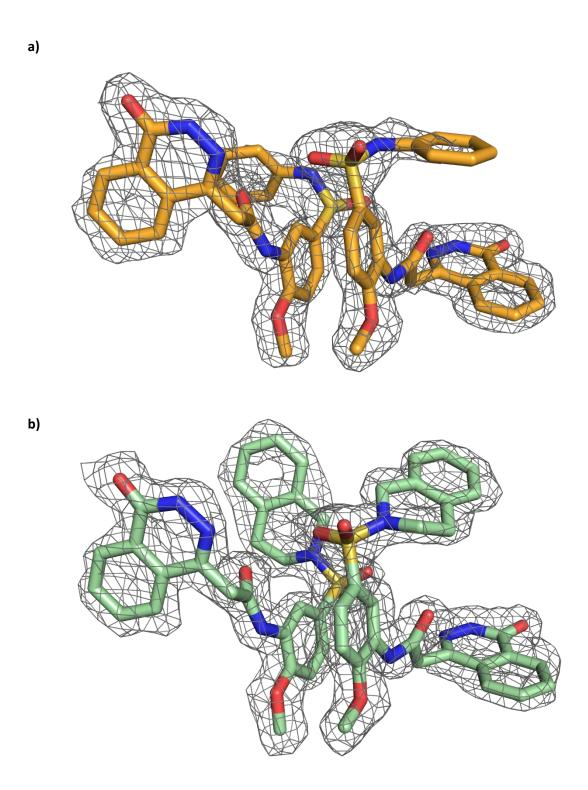
a)



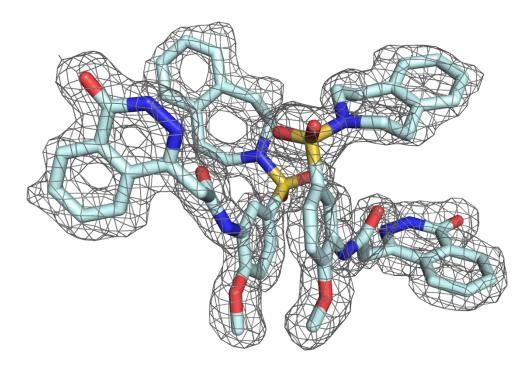
**Figure S12:** Omit  $F_o$ - $F_c$  electron density maps (gray mesh) contoured to  $2\sigma$  for ligands a) **16a** and b) **16b** from the X-ray crystal structures in complex with *Mtb* fumarase.



**Figure S13:** Omit  $F_o$ - $F_c$  electron density maps (gray mesh) contoured to  $2\sigma$  for ligands a) **16h** and b) **16j** from the X-ray crystal structures in complex with *Mtb* fumarase.



**Figure S14:** Omit  $F_o$ - $F_c$  electron density map (gray mesh) contoured to  $2\sigma$  for ligand **161** from the X-ray crystal structure in complex with *Mtb* fumarase.



**Table S1:** Protein Data Bank accession numbers and X-ray crystallographic data collection

 and refinement statistics for crystal structures described in this study.

| Ligand                         | 15a                                  | 15g                                  | 16a                                  | 16b                                  |
|--------------------------------|--------------------------------------|--------------------------------------|--------------------------------------|--------------------------------------|
| PDB Code                       | 6S7U                                 | 6S7W                                 | 6S7K                                 | 6S43                                 |
| Synchrotron                    | Diamond Light Source                 | Diamond Light Source                 | Diamond Light Source                 | Diamond Light Source                 |
| Beamline                       | 103                                  | 103                                  | 103                                  | 103                                  |
| Collection Date                | 24/09/2018                           | 21/10/2018                           | 24/09/2018                           | 24/09/2018                           |
| Wavelength (Å)                 | 0.9763                               | 0.9762                               | 0.9763                               | 0.9763                               |
| Resolution range               | 85.47 - 1.48 (1.533 - 1.48)          | 48.97 - 1.44 (1.491 - 1.44)          | 48.67 - 1.552 (1.607 - 1.552)        | 63.61 - 1.424 (1.475 - 1.424)        |
| Space group                    | C121                                 | C121                                 | C121                                 | C121                                 |
| Unit cell                      | 175.258 96.662 124.259 90 102.746 90 | 175.682 96.963 124.736 90 102.706 90 | 174.669 96.388 123.707 90 102.655 90 | 175.313 96.567 124.349 90 102.701 90 |
| Total reflections              | 2395184 (366843)                     | 1836514 (276801)                     | 1955581 (307235)                     | 2627362 (403102)                     |
| Unique reflections             | 322623 (33323)                       | 349365 (35951)                       | 269929 (28745)                       | 359386 (37498)                       |
| Multiplicity                   | 7.4 (7.5)                            | 5.2 (5.2)                            | 7.2 (7.3)                            | 7.3 (7.4)                            |
| Completeness (%)               | 96.17 (99.80)                        | 91.55 (86.20)                        | 93.67 (99.90)                        | 95.48 (99.97)                        |
| Mean I/sigma(I)                | 8.4 (1.1)                            | 6.8 (0.9)                            | 9.5 (1.1)                            | 9.6 (1.1)                            |
| Wilson B-factor                | 16.95                                | 12.88                                | 19                                   | 16.99                                |
| R-merge                        | 0.141 (1.856)                        | 0.131 (2.001)                        | 0.118 (1.626)                        | 0.106 (1.682)                        |
| R-meas                         | 0.151 (1.993)                        | 0.146 (2.248)                        | 0.127 (1.753)                        | 0.114 (1.811)                        |
| R-pim                          | 0.055 (0.719)                        | 0.064 (1.004)                        | 0.047 (0.647)                        | 0.042 (0.663)                        |
| CC1/2                          | 0.998 (0.442)                        | 0.995 (0.806)                        | 0.998 (0.449)                        | 0.998 (0.465)                        |
|                                |                                      |                                      |                                      |                                      |
| Reflections used in refinement | 322588 (33319)                       | 336514 (31625)                       | 269859 (28716)                       | 359347 (37494)                       |
| Reflections used for R-free    | 16113 (1588)                         | 16825 (1562)                         | 13407 (1433)                         | 17870 (1773)                         |
| R-work                         | 0.1700 (0.2912)                      | 0.2069 (0.5116)                      | 0.1695 (0.3211)                      | 0.1669 (0.3075)                      |
| R-free                         | 0.1941 (0.2855)                      | 0.2256 (0.5191)                      | 0.1934 (0.3377)                      | 0.1878 (0.3061)                      |
| Number of non-hydrogen atoms   | 15777                                | 15336                                | 15611                                | 15622                                |
| macromolecules                 | 14014                                | 13882                                | 14060                                | 13888                                |
| ligands                        | 67                                   | 68                                   | 61                                   | 73                                   |
| solvent                        | 1696                                 | 1386                                 | 1490                                 | 1661                                 |
| Protein residues               | 1805                                 | 1807                                 | 1808                                 | 1805                                 |
| RMS(bonds)                     | 0.016                                | 0.016                                | 0.015                                | 0.016                                |
| RMS(angles)                    | 1.88                                 | 1.9                                  | 1.85                                 | 1.88                                 |
| Ramachandran favored (%)       | 97.54                                | 97.87                                | 97.65                                | 97.76                                |
| Ramachandran allowed (%)       | 2.35                                 | 2.13                                 | 2.23                                 | 2.24                                 |
| Ramachandran outliers (%)      | 0.11                                 | 0                                    | 0.11                                 | 0                                    |
| Rotamer outliers (%)           | 1.03                                 | 1.18                                 | 1.3                                  | 0.97                                 |
| Clashscore                     | 2.57                                 | 2.42                                 | 3.3                                  | 3.06                                 |
| Average B-factor               | 24.36                                | 23.58                                | 25.41                                | 24.16                                |
| macromolecules                 | 23.28                                | 22.85                                | 24.63                                | 23.15                                |
| ligands                        | 28.42                                | 23.87                                | 21.93                                | 24.72                                |
| solvent                        | 33.11                                | 30.82                                | 32.97                                | 32.57                                |

| Ligand                         | 16h                                  | 16j                                 | 16                                  |
|--------------------------------|--------------------------------------|-------------------------------------|-------------------------------------|
| PDB Code                       | 6S7S                                 | 6S7Z                                | 6588                                |
| Synchrotron                    | Diamond Light Source                 | Diamond Light Source                | Diamond Light Source                |
| Beamline                       | 103                                  | 104                                 | 103                                 |
| Collection Date                | 24/09/2018                           | 17/09/2018                          | 21/10/2018                          |
| Wavelength (Å)                 | 0.9763                               | 0.9795                              | 0.9762                              |
| Resolution range               | 48.96 - 1.7 (1.761 - 1.7)            | 52.14 - 1.85 (1.916 - 1.85)         | 46.98 - 1.59 (1.647 - 1.59)         |
| Space group                    | C121                                 | C121                                | C121                                |
| Unit cell                      | 175.566 96.924 124.753 90 102.858 90 | 175.465 97.132 124.78 90 102.744 90 | 175.71 96.775 124.796 90 102.745 90 |
| Total reflections              | 1365156 (210332)                     | 915578 (105262)                     | 1357807 (225699)                    |
| Unique reflections             | 190941 (22175)                       | 172935 (16430)                      | 244289 (26216)                      |
| Multiplicity                   | 7.1 (6.4)                            | 5.3 (4.3)                           | 5.5 (5.8)                           |
| Completeness (%)               | 84.65 (99.30)                        | 99.20 (93.56)                       | 89.04 (96.36)                       |
| Mean I/sigma(I)                | 10.3 (0.9)                           | 6.8 (1.2)                           | 8.0 (1.2)                           |
| Wilson B-factor                | 22.7                                 | 21.18                               | 19.45                               |
| R-merge                        | 0.119 (1.874)                        | 0.185 (1.187)                       | 0.123 (1.431)                       |
| R-meas                         | 0.129 (2.039)                        | 0.206 (1.349)                       | 0.137 (1.572)                       |
| R-pim                          | 0.048 (0.791)                        | 0.088 (0.622)                       | 0.058 (0.645)                       |
| CC1/2                          | 0.999 (0.412)                        | 0.991 (0.477)                       | 0.997 (0.434)                       |
| Reflections used in refinement | 189157 (22140)                       | 172623 (16212)                      | 243036 (26216)                      |
| Reflections used for R-free    | 9479 (1118)                          | 8588 (794)                          | 12256 (1309)                        |
| R-work                         | 0.1835 (0.3330)                      | 0.1960 (0.3629)                     | 0.1782 (0.2936)                     |
| R-free                         | 0.2136 (0.3348)                      | 0.2288 (0.3801)                     | 0.1999 (0.3073)                     |
| Number of non-hydrogen atoms   | 15135                                | 15112                               | 15219                               |
| macromolecules                 | 13859                                | 13811                               | 13829                               |
| ligands                        | 69                                   | 76                                  | 78                                  |
| solvent                        | 1207                                 | 1225                                | 1312                                |
| Protein residues               | 1807                                 | 1804                                | 1807                                |
| RMS(bonds)                     | 0.015                                | 0.016                               | 0.015                               |
| RMS(angles)                    | 1.82                                 | 1.87                                | 1.84                                |
| Ramachandran favored (%)       | 97.48                                | 97.81                               | 97.32                               |
| Ramachandran allowed (%)       | 2.35                                 | 2.19                                | 2.63                                |
| Ramachandran outliers (%)      | 0.17                                 | 0                                   | 0.06                                |
| Rotamer outliers (%)           | 1.39                                 | 0.91                                | 0.84                                |
| Clashscore                     | 2.71                                 | 3.19                                | 2.72                                |
| Average B-factor               | 31.45                                | 27.05                               | 26.51                               |
| macromolecules                 | 31.08                                | 26.74                               | 26.01                               |
| ligands                        | 29.47                                | 22.54                               | 21.9                                |
| solvent                        | 35.75                                | 30.81                               | 32.14                               |